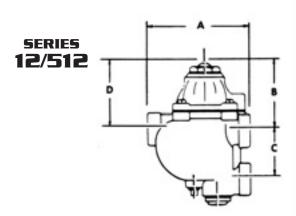
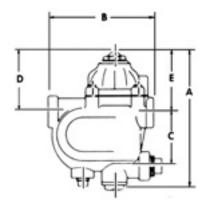
## **Dimensions And Capacities**

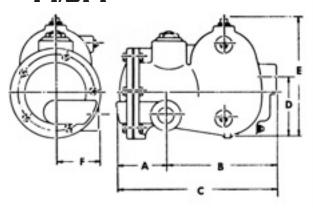


Series 12/512 and 8/508 Float and Thermostatic Traps are compact, light and esay to clean, service and install.

## SERIES **8/508**



## **SERIES** 14/514



Roughing in Dimensions: Series 12/512											
Size	Α	В		С	D				We	ight	
3/4" or 1"	6 3/16"	4 3/32"		3"	3 31/3	32"			5.1	lbs	
Capaci	ties: N	o. 12 (	(Low I	Pressu	ıre 0 to	o 15 lb	s W.S	S.P.)			
Differential in lbs. per s	Pressure square inch	1/8#	1/4#	1/2#	3/4#	1#	2#	5#	10#	15#	
Capacity in lbs. water per hr.		125	175	250	300	350	500	525	550	575	
Capaci	ties: N	o. 512	(Med	dium F	Pressui	re 15 i	to 125	lbs. V	V.S.P.)		
Differential in lbs. per s	Pressure square inch	30#	60#	80#	100#	125#			5.2	lbs	
Capacity in water per h		695	885	1010	1090	1270			5.2	lbs	

Roug	hing in	Dim	ens	ions	: Se	ries	s 8/5	808		
Sizes A		В		С			E		Weight	
1 1/4"	10 9/16"	8"	4	3/16"	4 9/1	6" 4	11/16	ı	12.5	5 lbs
1 1/2"	10 7/8"	8 1/8"	4	1/8"	4 3/4	1" 4	13/16	ı	12.7	7 lbs
Capac	ities: No	<b>). 8</b> (L	.ow Pi	ressur	e 0 to	15 lbs	s W.S.F	P.)		
Differentia in lbs. per	l Pressure square inch	1/8#	1/4#	1/2#	3/4#	1#	2#	5#	10#	15#
Capacity ir water per		300	425	600	735	850	1200	1260	1320	1380
Capac	ities: No	o. 508	Med (Med	dium F	Pressu	re 15	to 125	ilbs. V	V.S.P.)	
Differential in lbs. per	l Pressure square inch	30#	60#	80#	100#	125#			12.	9 lbs
Capacity ir water per l		1300	1600	1810	1985	2215			12.	9 lbs

Roughing in Dimensions: Series 14/514										
Sizes	Α	В		С	D	E	F	W	/eight	
1 1/2"	4 11/16	5" 11"	15 1	1/16"	6 1/8"	11 5/8"	4 5/3	2 4	7.0 lbs	
2"	4 7/8"	13 5/8	3" 18	1/2"	6 1/4"	13 23/32"	5"	4	8.0 lbs	
Capacities: No. 14 (Low Pressure 0 to 15 lbs W.S.P.) (In pounds of condensate per hour at various pressure differentials)										
	1/8#	1/4#	1/2#	3/4#	1#	2#	5#	10#	15#	
1 1/2"	600	850	1200	1470	1700	2400	2520	2640	2760	
2"	1250	1775	2500	3060	3550	5000	5250	5500	5750	

**Capacities: No. 514** (*Medium Pressure 15 to 125 lbs. W.S.P.*) (In pounds of condensate per hour at various pressure differentials)

<u> </u>		'		'		
	30	60	80	100	125	
1 1/2"	3280	4370	2930	3110	3350	56.0 lbs
2"	4525	5915	5340	5725	6200	58.0 lbs