
Blue-White

Variable Area Flow Meters



Features:

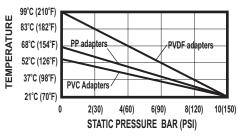
- Polysulfone meter body resists high temperatures and pressures.
- Teflon float and optional PVC, Polypropylene or PVDF adapters for corrosive applications.
- Rib guided float.
- No metal in the fluid path.
- Direct reading permanent scale.

Specifications:

Max. working pressure:10.3 bar (150 PSI) @ 21° C (70° F) Max. fluid temperature:

PVC adapters:	54° C (130° F) @ 0 Bar
Polypropylene adapters:	65° C (150° F) @ 0 Bar
PVDF adapters:	98° C (210° F) @ 0 Bar
Full scale accuracy:	+/- 2.5%
Calibration fluid:	water, specific gravity 1.0
Scale length:	127mm
Environment:	Not for direct sunlight exposure.
Approximate shipping wt:	.1.4 kg (3 lb.)

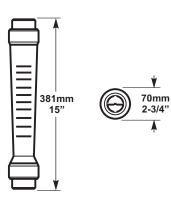
Maximum Temperature vs. Pressure



Materials of Construction:

Polysulfone
PVC (optional Polypropylene & PVDF)
Viton [®] (optional EP)
Anodized Aluminum (optional PVC)
Teflon
Polysulfone

Dimensions:



Blue-White Industries, Ltd.

Variable Area Flow Meters

Installation Requirements:

1. Misalignment will damage the meter!

Flowmeter must be installed in an exact vertical plane to ensure accuracy. Be certain of proper plumbing alignments. Misalignment may cause the o-ring seals to leak. The meterbody material can be damaged by UV rays. **Do not install in direct sunlight.**

2. Pipe dope and glue will damage the meter!

Use only Teflon® tape on the threaded adapters. The meter body and plastic fittings cannot tolerate PVC Glue and/or pipe dope. Even fumes can cause severe damage. If you are installing your flowmeter to a glued pipe configuration, install the flowmeter *after* all glued fittings are dried and lines are purged of all fumes. **Never** hold the meter body with pliers or like tools. Union nuts should be hand tightened only. **DO NOT OVER-TIGHTEN!**

3. Vibration and heavy loads will damage the meter!

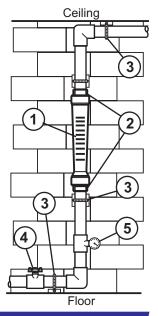
Wall, floor and ceiling mounts and supports must be carefully aligned with the meter body and sturdy enough to support the plumbing and prevent vibration. Never allow the flowmeter to support the weight of related piping.

4. Solenoid valves will damage the meter!

Avoid a system that will impose a sudden burst of flow to the meter. Such a burst will cause the float to impact the float stop with destructive force. Solenoid valves, or other quick opening valves cannot be used unless meter is protected against sudden bursts of flow.

5. High pressures and temperatures will damage the meter!

The maximum acceptable temperature and pressure is interdependent. The maximum acceptable working pressure is dependent on the actual fluid temperature. The maximum acceptable fluid temperature is dependent on the actual working pressure. (see Temperature Vs. Pressure chart).



Flow Range and Model Options:

Models with Socket Fusion connections

- Models for Liquid with PVC adapters

MODEL NUMBER	Dual Sca U.S.GPM	le Range LPM	Pipe DN	Float Material	Adapter Material
F-461100LX-19P	1 to 10	4 to 40	32mm	Teflon	PVC
F-461200LX-19P	2 to 20	5 to 75	32mm	Teflon	PVC
F-461300LX-19P	3 to 35	12 to 130	32mm	Teflon	PVC

- Models for Liquid with Polypropylene adapters

MODEL NUMBER	Dual Sca U.S.GPM	le Range LPM	Pipe DN	Float Material	Adapter Material
F-461100LX-19G	1 to 10	4 to 40	32mm	Teflon	Polypropylene
F-461200LX-19G	2 to 20	5 to 75	32mm	Teflon	Polypropylene
F-461300LX-19G	3 to 35	12 to 130	32mm	Teflon	Polypropylene

- Models for Liquid with PVDF adapters

MODEL NUMBER	Dual Sca U.S.GPM	le Range LPM	Pipe DN	Float Material	Adapter Material
F-461100LX-19K	1 to 10	4 to 40	32mm	Teflon	PVDF
F-461200LX-19K	2 to 20	5 to 75	32mm	Teflon	PVDF
F-461300LX-19K	3 to 35	12 to 130	32mm	Teflon	PVDF

Models listed above are LX variation = units with Anodized Aluminum unions. **LP =** units with PVC unions.

Models with Butt Fusion connections

 Models for Liquid with Polypropylene adapters 						
MODEL		le Range	Pipe	Float	Adapter	
NUMBER	U.S.GPM	LPM	DN	Material	Material	
F-461100LX-18G	1 to 10	4 to 40	32mm	Teflon	Polypropylene	
F-461200LX-18G	2 to 20	5 to 75	32mm	Teflon	Polypropylene	
F-461300LX-18G	3 to 35	12 to 130	32mm	Teflon	Polypropylene	

- Models for Liquid with PVDF adapters

MODEL NUMBER	- Dual Sca U.S.GPM	le Range LPM	Pipe DN	Float Material	Adapter Material
F-461100LX-18K	1 to 10	4 to 40	32mm	Teflon	PVDF
F-461200LX-18K	2 to 20	5 to 75	32mm	Teflon	PVDF
F-461300LX-18K	3 to 35	12 to 130	32mm	Teflon	PVDF

Models listed above are LX variation = units with Anodized Aluminum unions. LP = units with PVC unions.

Notes: 1) Liquid models calibrated with water, Sp.Gr. 1.0. Custom Sp.Gr. calibrations available. Contact the factory. 3) Gallons shown are U.S. Gallons.

