
Blue-White

Variable Area Flow Meters



Features:

- Polysulfone meter body resists high temperatures and pressures.
- 316SS or Hastelloy rod guided float.
- Direct reading permanent scale.
- Adapters and unions engineered for increased protection from misalignment and vibration.
- Custom calibrations, materials, and Private labeling available.
- Very low pressure drop.
- Optional polycarbonate splash shield

Materials of Construction:

| weter body: | Polysullone |
|-------------------|--|
| Adapters: | Polysulfone |
| Guide Rod Holder: | Polysulfone |
| O-ring seals: | Viton® (optional EP) |
| Union Nuts: | Fiber reinforced nylon (non wetted) |
| Float: | |
| Standard Series | 316SS or Teflon (varies per model) |
| K- Series | Hastelloy or Teflon (varies per model) |
| Guide Rod: | |
| Standard Series | 316SS |
| K- Series | Hastelloy |
| Optional Shield: | Polycarbonate |

Specifications:

Max. working pressure:150 PSI (10.3 bar) @ 70° F (21° C)

Max. fluid temperature:200° F (93° C) @ 0 PSI

Full scale accuracy:+/- 2%

Calibration fluid:water, specific gravity 1.0

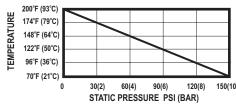
Scale length:8" (200mm)

Environment:.....Not for direct sunlight exposure.

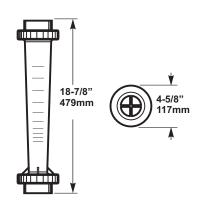
Maximum pressure drop:2 PSI

Approximate shipping wt: ...5 lb. (2.27 kg)

Maximum Temperature vs. Pressure



Dimensions:



Blue-White

Variable Area Flow Meters

Industries, Ltd.

Installation Requirements:

1. Misalignment will damage the meter!

Flowmeter must be installed in an exact vertical plane to ensure accuracy. Be certain of proper plumbing alignments. Misalignment may cause the o-ring seals to leak. The meterbody material can be damaged by UV rays. Do not install in direct sunlight.

2. Pipe dope and glue will damage the meter!

Use only Teflon® tape on the threaded adapters. The meter body and plastic fittings cannot tolerate PVC Glue and/or pipe dope. Even fumes can cause severe damage. If you are installing your flowmeter to a glued pipe configuration, install the flowmeter after all glued fittings are dried and lines are purged of all fumes. Never hold the meter body with pliers or like tools. Union nuts should be hand tightened only. DO NOT OVER-TIGHTEN!

3. Vibration and heavy loads will damage the meter!

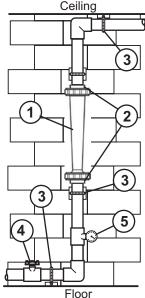
Wall, floor and ceiling mounts and supports must be carefully aligned with the meter body and sturdy enough to support the plumbing and prevent vibration. Never allow the flowmeter to support the weight of related piping.

4. Solenoid valves will damage the meter!

Avoid a system that will impose a sudden burst of flow to the meter. Such a burst will cause the float to impact the float stop with destructive force. Solenoid valves, or other quick opening valves cannot be used unless meter is protected against sudden bursts of flow.

5. High pressures and temperatures will damage the meter!

The maximum acceptable temperature and pressure is interdependent. The maximum acceptable working pressure is dependant on the actual fluid temperature. The maximum acceptable fluid temperature is dependant on the actual working pressure. (see Temperature Vs. Pressure chart).



Flow Range and Model Options:

Standard Series - Equipped with 316 SS guide rod

Models for Liquid

| MODEL NUMBER | Dual Sca GPM | ale Range | Float Material | Guiderod Material |
|-----------------|-----------------|------------|-------------------|----------------------|
| F-452020LHN | 2 to 20 | 8 to 78 | Teflon | 316 SS |
| F-452060LHN | 6 to 60 | 30 to 230 | 316 SS | 316 SS |
| F-452080LHN | 8 to 80 | 40 to 300 | 316 SS | 316 SS |
| F-452100LHN | 6 to 100 | 20 to 380 | 316 SS | 316 SS |
| F-452130LHN | 20 to 130 | 80 to 500 | 316 SS | 316 SS |
| F-452175I HN | 25 to 175 | 100 to 675 | 316 SS | 316 SS |

Models for Air

| MODEL NUMBER | Dual Sca SCFM | le Range M³/HR | Float Material | Guiderod Material |
|-----------------|------------------|-------------------|-------------------|----------------------|
| F-452040GHN | 4 to 40 | 7 to 67 | Teflon | 316 SS |
| E 452250CHN | 40 to 240 | 70 to 400 | 316 99 | 316 55 |

K-Series - Equipped with Hastelloy guide rod

K-Series models are specially equipped for highly corrosive applications.

Models for Liquid

| modele ioi Eiquiu | | | | | |
|-------------------|----------------|------------------|-------------------|----------------------|--|
| MODEL NUMBER | Dual Sc GPM | ale Range LPM | Float Material | Guiderod Material | |
| F-452020LHKN | 2 to 20 | 8 to 78 | Teflon | Hastelloy | |
| F-452060LHKN | 6 to 60 | 30 to 230 | Hastelloy | Hastelloy | |
| F-452080LHKN | 8 to 80 | 40 to 300 | Hastelloy | Hastelloy | |
| F-452100LHKN | 6 to 100 | 20 to 380 | Hastelloy | Hastelloy | |
| F-452130LHKN | 20 to 130 | 80 to 500 | Hastelloy | Hastelloy | |
| F-452175LHKN | 25 to 175 | 100 to 675 | Hastelloy | Hastelloy | |

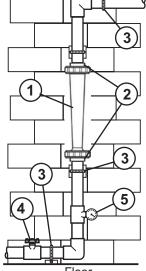
Correction factor formulas for AIR models





1) Liquid models calibrated with water, Sp.Gr. 1.0. Custom Sp.Gr. calibrations available. Contact the factory.

2) Air models calibrated at standard Conditions (70°F @ 14.7 PSIa). Temperature and pressure correction may be required. Contact the factory for custom calibrations.



Standard Series - Equipped with 316 SS guide rod and Polycarbonate splash shield

Models for Liquid

| MODEL NUMBER | Dual Sca GPM | lle Range LPM | Float Material | Guiderod Material |
|-----------------|-----------------|------------------|-------------------|----------------------|
| F-452020LHNC | 2 to 20 | 8 to 78 | Teflon | 316 SS |
| F-452060LHNC | 6 to 60 | 30 to 230 | 316 SS | 316 SS |
| F-452080LHNC | 8 to 80 | 40 to 300 | 316 SS | 316 SS |
| F-452100LHNC | 6 to 100 | 20 to 380 | 316 SS | 316 SS |
| F-452130LHNC | 20 to 130 | 80 to 500 | 316 SS | 316 SS |
| F-452175LHNC | 25 to 175 | 100 to 675 | 316 SS | 316 SS |

Models for Air

| MODEL NUMBER | | le Range M³/HR | Float Material | Guiderod Material | |
|-----------------|-----------|-------------------|-------------------|----------------------|---|
| F-452040GHNC | 4 to 40 | 7 to 67 | Teflon | 316 SS | • |
| F-452250GHNC | 40 to 240 | 70 to 400 | 316 SS | 316 SS | ı |

K-Series - Equipped with Hastelloy guide rod and Polycarbonate splash shield

K-Series models are specially equipped for highly corrosive applications.

Models for Liquid

| MODEL NUMBER | Dual Sc GPM | ale Range LPM | Float Material | Guiderod Material |
|-----------------|----------------|------------------|-------------------|----------------------|
| F-452020LHKNC | 2 to 20 | 8 to 78 | Teflon | Hastelloy |
| F-452060LHKNC | 6 to 60 | 30 to 230 | Hastelloy | Hastelloy |
| F-452080LHKNC | 8 to 80 | 40 to 300 | Hastelloy | Hastelloy |
| F-452100LHKNC | 6 to 100 | 20 to 380 | Hastelloy | Hastelloy |
| F-452130LHKNC | 20 to 130 | 80 to 500 | Hastelloy | Hastelloy |
| F-452175LHKNC | 25 to 175 | 100 to 675 | Hastelloy | Hastelloy |

