

BOILER FEED PUMPS STAINLESS STEEL TANK

ENERGY EFFICIENT DESIGN, PROVEN PERFORMANCE AND THE RIGHT SIZE FOR YOUR APPLICATION

Sterlco® Boiler Feed Pumps set new standards of performance. Reliable and efficient, each unit features heavy gauge, 3/16" stainless steel receivers for long operating life. In addition, 3450 RPM motors assure maximum efficiency while maintaining minimum motor horsepower. Available in a wide range of sizes, these U.S. made pumps have just the right accessories and options to meet your unique needs. What's more, a nationwide network of stocking distributors means fast, easy, year-round access to pumps and replacement parts.

Features

- Heavy gauge stainless steel receivers
- Simplex or duplex construction
- Bronze fitted centrifugal pumps
- Energy efficient 3450 RPM motors
- Automatic venting
- "Sterl-Seal" ceramic pump seal
- Heavy-duty make-up water valve
- Wide range of options and accessories







Built-In Features For Precise, Dependable Performance

- Unit: Completely factory assembled and tested. Simplex units have one receiver, one make-up water valve, and one vertical pump and motor assembly. Duplex units have 2 vertical pumps. All units are supplied with a gauge glass on the side of the receiver and a flat perforated brass strainer at the inlet to the pump.
- Motors: Heavy-duty, ballbearing, close-coupled pump motors with stainless steel shaft. 3450 RPM for greater efficiency and more economical operation.
- Make-up Water Valve: Mechanical, plug mounted valve with stainless steel float. Rated up to 45 PSI inlet water pressure.
- Receiver: Heavy-gauge stainless steel construction. All receivers of 45 gallon size and larger are supplied in duplex design, with one pump opening covered when a simplex design is specified.
- Operation: Boiler feed pump(s) are controlled by a water level controller mounted on the boiler. If condensate is lost or delayed in the system, it is automatically replaced in the receiver through the make-up water valve.
- "SterlSeal" Pump Seal (A): Features the ultimate in ceramic technology for exceptionally long life. Because the seal runs on the bronze impeller hub, the motor shaft is literally outside the pump. Consequently, the shaft is not exposed to corrosion by condensate. Rated for temperatures up to 250°F
- Isolation Valve (B): Optional on 4300 Series Boiler Feed Pumps

Special Options

- Isolation valves
- Electric alternator for duplex units
- Thermometer
- Solenoid operated make-up water valve with reverse acting float switch
- Special motor construction, such as totally enclosed and explosion proof, is available
- Magnetic starters with H-O-A selector switches
- 1750 RPM motors, larger pumping capacities and higher discharge pressures - consult factory
- Custom sized tanks available
- Complete NEMA 12 Control Panel





Complete NEMA 12 Control Panel (Optional)

Motor Circuit Protector, HOA Selector Switch, External Reset, Control Circuit Transformer, Pilot Light (pump running), Removable Mounting Plate and Terminal Strip in a Single NEMA 12 Enclosure, Mounted and Wired, with Single Point Power Connection.



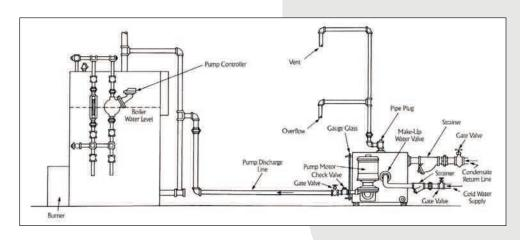
4300 Series Engineering and Capacity Data

Boiler HP	Discharge	Pump	AA . UD	Rec. Cap.,	Unit Mode	el Number	Shipping Weight, lbs		
Boiler HP	Pressure PSI	Capacity, GMP	Motor HP	gallons	Simplex	Duplex	Simplex	Duplex	
15	20 30 40 50	3	1/3 1/2 1 2	30	4322-GF 4332-JF 4342-JF 4352-JF	4322-GDF 4332-JDF 4342-JDF 4352-JDF	200 260 265 275	240 300 310 330	
30	20 30 40 50	6	1/3 1/2 1 2	30	4324-GF 4334-JF 4344-JF 4354-JF	4324-GDF 4334-JDF 4344-JDF 4354-JDF	200 260 265 275	240 300 310 330	
45	20 30 40 50	9	1/3 1/2 1 2	45	4326-GF 4336-JF 4346-JF 4356-JF	4326-GDF 4336-JDF 4346-JDF 4356-JDF	240 300 305 315	280 340 350 370	
60	20 30 40 50	12	1/3 1/2 1 2	60	4328-GF 4338-JF 4348-JF 4358-JF	4328-GDF 4338-JDF 4348-JDF 4358-JDF	275 335 340 350	335 395 405 425	
75	20 30 40 50	15	1/2 3/4 1 2	95	43210-GF 43310-JF 43410-JF 43510-JF	43210-GDF 43310-JDF 43410-JDF 43510-JDF	360 420 425 435	420 480 490 510	
100	20 30 40 50	20	1/2 1 1-1/2 2	95	43215-GF 43315-JF 43415-JF 43515-JF	43215-GDF 43315-JDF 43415-JDF 43515-JDF	360 420 425 435	420 480 490 510	
150	20 30 40 50	30	3/4 1 1-1/2 3	120	43220-GF 43320-JF 43420-JF 43520-JF	43220-GDF 43320-JDF 43420-JDF 43520-JDF	415 475 480 490	475 535 545 565	

Sample Specification

Furnish and install, where indicated on plans, a Sterling 4300 Series (simplex or duplex) boiler feed unit(s). Each pump shall deliver ______GPM at a discharge pressure of _____PSI. The unit shall be factory assembled and tested by the pump manufacturer and shall include a receiver, pump(s), make-up water valve, gauge glass, and accessories.

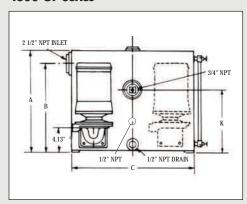
The receiver shall have a capacity of _____ gallons

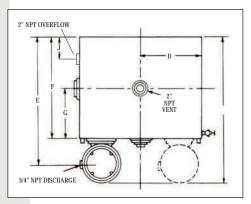


4300 SERIES



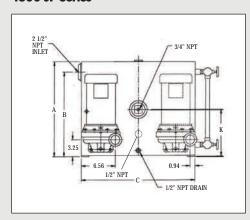
4300-GF Series

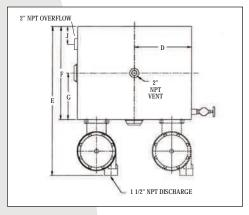




Receiver	Α	В	С	D	E	F	G	Н	J	К
30	18.38	16.12	22	11	23.5	18	9	28	4.5	10.88
45	26.38	24.12	22	11	23.5	18	9	28	4.5	10.88
60	28.38	26.12	28	14	23.5	18	9	28	4.5	10.88
95	28.38	26.12	28	14	33.5	28	14	38	4.5	10.88
120	36.38	33.75	28	14	33.5	28	14	38	6	12.00

4300-JF Series





Receiver	Α	В	С	D	E	F	G	J	K
30	18.38	16.12	22	11	29.31	18	9	4.5	10.88
45	26.38	24.12	22	11	29.31	18	9	4.5	10.88
60	28.38	26.12	28	14	29.31	18	9	4.5	10.88
95	28.38	26.12	28	14	39.31	28	14	4.5	10.88
120	36.38	33.75	28	14	39.31	28	14	6	12.00



Sterling New Berlin

2900 S 160th Street New Berlin, WI 53151 USA

Tel: 262-641-3808/888-777-4085

Fax: 262-641-8625

www.steamcontrolproducts.com



STERLCO® PRODUCTS INCLUDE:

- \bullet hand radiator valves \bullet thermostatic traps \bullet float and thermostatic traps
- \bullet inverted bucket traps \bullet cast iron strainers \bullet brass strainers \bullet boiler feed units
- TANK AND PROCESS TEMPERATURE CONTROL VALVES CONDENSATE PUMPS