### **POWERS**

ES-P-LFe480

#### Series LFe480 Lavatory Tempering Valve

#### **Product Specification**

## **LEAD FREE\***

#### Features ■

- Adjustable temperature selection with locknut to prevent tampering
- Advanced thermal actuator improves performance
- Temperature controls to ASSE 1070, down to 0.5 gpm
- Lead Free\* brass body for durability & to comply with Lead Free\* installation requirements
- · Corrosion resistant internal components for extended life
- · Integral checks with screens prevents cross flow and filter out debris
- Factory set to 105° F (41° C)







Advanced Thermal Actuation

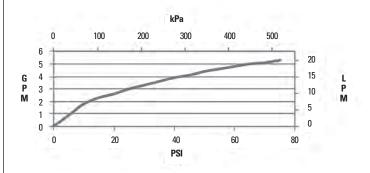


#### Specifications ■

ConnectionsSee ordering codeMaximum Operating Pressure125psi (861 kPa)Maximum Hot Water Temperature180°F (82°C)Minimum Hot Water Supply Temperature5°F (3°C) above set point+Hot Water Inlet Temperature Range120 – 180°F (49 – 82°C)Cold Water Inlet Temperature Range40 – 80°F (4 – 27°C)Temperature Adjustment Range80 – 120°F (27 – 49°C)Minimum Flow0.5 gpm (1.9 lpm)ListingASSE 1070

Approval ...... CSA B125.3 Certified

#### Flow Capacity ■

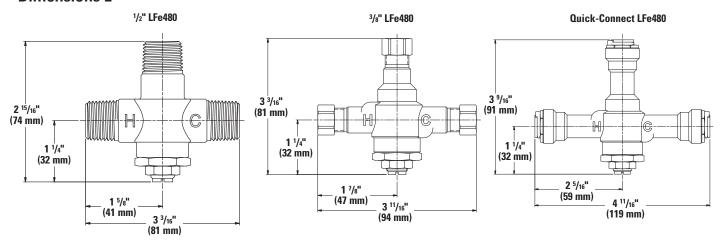


#### **POWERS**

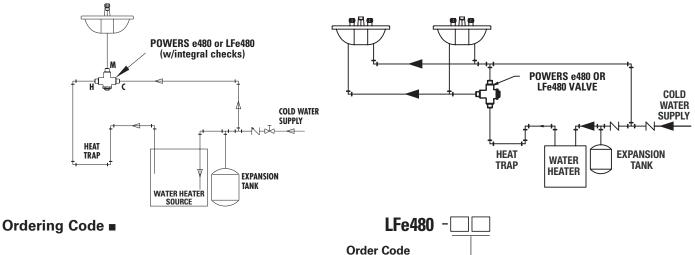
<sup>\*</sup> The wetted surface of this product contacted by consumable water contains less than 0.25% of lead by weight.

<sup>+</sup> With Equal Pressure

#### Dimensions •



#### Piping Diagram ■



	_	_	_
	Order Code		
1/2" NPT Rough Brass Finish	00		
1/2" NPT Chrome Plated Finish	01		
3/8" NPT Rough Bronze Finish	10		
3/8" NPT Chrome Plated Finish	11		
3/8" Quick-Connect Rough Bron	nze Finish 50		
3/8" Quick-Connect Chrome Pla	ted Finish 51		

#### Typical Specification ■

Lavatory tempering valve shall be ASSE 1070 listed and CSA certified. All internal components shall be from corrosion resistant material. The valve must control each performance standard down to 0.5 gpm (1.9 lpm).

Capacity of the valve must be 4 gpm (15 lpm) @ 45psi differential. Thermostatic lavatory tempering valve shall be constructed using Lead Free\* brass material which shall comply with state codes and standards, where applicable requiring reduced lead content. Control temperature must be adjustable between 80 - 120° F (32-43°C) with a locking nut to prevent unauthorized or accidental adjustment. The valve shall contain integral checks to prevent cross flow and inlet screens to filter debris. The valve shall be a Powers Series LFe480.

# Project: Contractor: Architect/Engineer:





A Watts Water Technologies Company

ES-P-LFe480 1210 © 2012 Powers