HydroPanel® II Shower System With HydroGuard® e420 Combination Valve

Product Specification

Features ■

- e420 temperature/pressure combination valve quickly compensates for both pressure and temperature changes
- Metal-to-metal limit stop limits handle rotation ensuring safe water delivery temperature
- ADA compliant lever handle and color coded dial for quick and easy temperature selection
- Brushed stainless steel surface for cleaning and maintenance
- Optional modular shrouding offers convenient configuration of horizontal and vertical panel to cover all exposed shower room piping
- Available with or without stainless steel soap dish
- Brackets included for easy installation.

Specifications ■

HydroPanel® II Brushed 18 Gauge 304 stainless steel
Piping
Connections
Flow Rate 5 gpm (19 lpm)
Minimum Hot Water Supply Temperature* 10°F (6°C) Above Set Point
Maximum Hot Water Temperature 190°F (88°C)
Maximum Operating Pressure 125psi (862 kPa)
Showerhead Fixed chrome plated brass Adjustable swivel chrome plated brass
Hand Shower Full spray with push button
Listing/Certification (Valve only) ASSE 1016, CSA B125





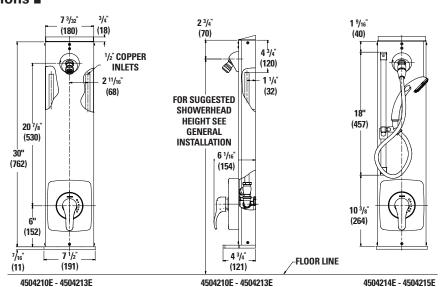




Advanced Thermal Activation

Dimensions ■

*With equal pressure



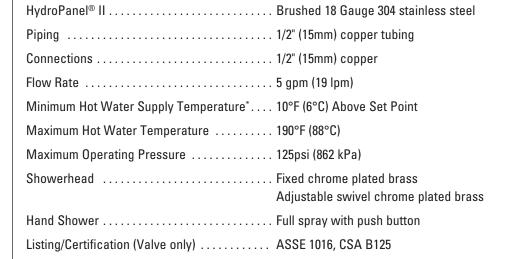
HydroPanel® II Shower System With HydroGuard® e420 Combination Valve

Product Specification

Features ■

- e420 temperature/pressure combination valve quickly compensates for both pressure and temperature changes
- Metal-to-metal limit stop limits handle rotation ensuring safe water delivery temperature
- ADA compliant lever handle and color coded dial for quick and easy temperature selection
- Brushed stainless steel surface for cleaning and maintenance
- Optional modular shrouding offers convenient configuration of horizontal and vertical panel to cover all exposed shower room piping
- · Available with or without stainless steel soap dish
- Brackets included for easy installation.

Specifications ■







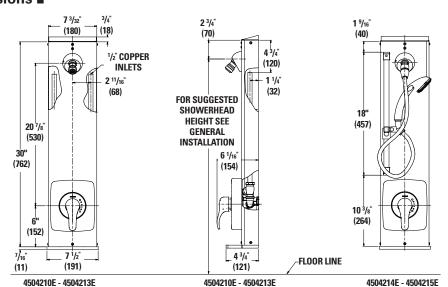




Advanced Thermal Activation

Dimensions ■

*With equal pressure




HydroPanel® II Shower System With HydroGuard® e420 Combination Valve

Product Specification

Features ■

- e420 temperature/pressure combination valve quickly compensates for both pressure and temperature changes
- Metal-to-metal limit stop limits handle rotation ensuring safe water delivery temperature
- ADA compliant lever handle and color coded dial for quick and easy temperature selection
- Brushed stainless steel surface for cleaning and maintenance
- Optional modular shrouding offers convenient configuration of horizontal and vertical panel to cover all exposed shower room piping
- · Available with or without stainless steel soap dish
- Brackets included for easy installation.

Specifications ■












Advanced Thermal Activation

Dimensions ■

*With equal pressure



The recommended minimum distance between the centerline of two HydroPanel[®] II units is 36" (914 mm). Position units evenly between inlet supply piping. Suggested showerhead heights (if not shown on architectural plans for shower room) are:

 Men
 77" (1956 mm)
 Male youth
 66" (1676 mm)

 Women
 70" (1758 mm)
 Female youth
 60" (1524 mm)

Ordering Information •

 $\mbox{HydroPanel}^{\mbox{\tiny @}}\mbox{ II with e420 Temperature/Pressure Combination Valve and Metal Lever Handle}$

HydroPanel® II with Fixed Showerhead and Soap Dish	4504210E
HydroPanel® II with Fixed Showerhead less Soap Dish	4504211E
HydroPanel® II with swivel Showerhead and Soap Dish	4504212E
HydroPanel® II with swivel Showerhead less Soap Dish	4504213E
HydroPanel® II with Hand Shower, VB with Soap Dish	4504214E
HydroPanel® II with Hand Shower, VB less Soap Dish	4504215E

Typical Specification ■

Surface mount shower system shall be of a brushed 18 gauge 304 stainless steel. Valve shall be of cast brass construction. It should have a combination T/P cartridge to respond quickly to pressure and temperature changes to maintain the user adjusted bathing temperature. Valve shall have metal-to-metal limit stop. Valve shall meet the performance requirements of CSA B125 and ASSE 1016 type T/P.

Surface mount shower system shall be Powers 450421_E. Any alternate must have written approval before bidding.

ENGINEERING APPROVAL	
Project:	
Contractor:	
Architect/Engineer:	





A Watts Water Technologies Company

The recommended minimum distance between the centerline of two HydroPanel[®] II units is 36" (914 mm). Position units evenly between inlet supply piping. Suggested showerhead heights (if not shown on architectural plans for shower room) are:

 Men
 77" (1956 mm)
 Male youth
 66" (1676 mm)

 Women
 70" (1758 mm)
 Female youth
 60" (1524 mm)

Ordering Information

 $\mbox{HydroPanel}^{\mbox{\tiny @}}\mbox{ II with e420 Temperature/Pressure Combination Valve and Metal Lever Handle}$

HydroPanel® II with Fixed Showerhead and Soap Dish	4504210E
HydroPanel® II with Fixed Showerhead less Soap Dish	4504211E
HydroPanel® II with swivel Showerhead and Soap Dish	4504212E
HydroPanel® II with swivel Showerhead less Soap Dish	4504213E
HydroPanel® II with Hand Shower, VB with Soap Dish	4504214E
HydroPanel® II with Hand Shower, VB less Soap Dish	4504215E

Typical Specification ■

Surface mount shower system shall be of a brushed 18 gauge 304 stainless steel. Valve shall be of cast brass construction. It should have a combination T/P cartridge to respond quickly to pressure and temperature changes to maintain the user adjusted bathing temperature. Valve shall have metal-to-metal limit stop. Valve shall meet the performance requirements of CSA B125 and ASSE 1016 type T/P.

Surface mount shower system shall be Powers 450421_E. Any alternate must have written approval before bidding.

ENGINEERING APPROVAL
Project:
Contractor:
Architect/Engineer:





A Watts Water Technologies Company


HydroPanel® II Shower System With HydroGuard® e420 Combination Valve

Product Specification

Features ■

- e420 temperature/pressure combination valve quickly compensates for both pressure and temperature changes
- Metal-to-metal limit stop limits handle rotation ensuring safe water delivery temperature
- ADA compliant lever handle and color coded dial for quick and easy temperature selection
- Brushed stainless steel surface for cleaning and maintenance
- Optional modular shrouding offers convenient configuration of horizontal and vertical panel to cover all exposed shower room piping
- · Available with or without stainless steel soap dish
- Brackets included for easy installation.

Specifications ■












Advanced Thermal Activation

Dimensions ■

*With equal pressure



The recommended minimum distance between the centerline of two HydroPanel[®] II units is 36" (914 mm). Position units evenly between inlet supply piping. Suggested showerhead heights (if not shown on architectural plans for shower room) are:

 Men
 77" (1956 mm)
 Male youth
 66" (1676 mm)

 Women
 70" (1758 mm)
 Female youth
 60" (1524 mm)

Ordering Information

 $\mbox{HydroPanel}^{\mbox{\tiny @}}\mbox{ II with e420 Temperature/Pressure Combination Valve and Metal Lever Handle}$

HydroPanel® II with Fixed Showerhead and Soap Dish	4504210E
HydroPanel® II with Fixed Showerhead less Soap Dish	4504211E
HydroPanel® II with swivel Showerhead and Soap Dish	4504212E
HydroPanel® II with swivel Showerhead less Soap Dish	4504213E
HydroPanel® II with Hand Shower, VB with Soap Dish	4504214E
HydroPanel® II with Hand Shower, VB less Soap Dish	4504215E

Typical Specification ■

Surface mount shower system shall be of a brushed 18 gauge 304 stainless steel. Valve shall be of cast brass construction. It should have a combination T/P cartridge to respond quickly to pressure and temperature changes to maintain the user adjusted bathing temperature. Valve shall have metal-to-metal limit stop. Valve shall meet the performance requirements of CSA B125 and ASSE 1016 type T/P.

Surface mount shower system shall be Powers 450421_E. Any alternate must have written approval before bidding.

ENGINEERING APPROVAL
Project:
Contractor:
Architect/Engineer:





A Watts Water Technologies Company

The recommended minimum distance between the centerline of two HydroPanel[®] II units is 36" (914 mm). Position units evenly between inlet supply piping. Suggested showerhead heights (if not shown on architectural plans for shower room) are:

 Men
 77" (1956 mm)
 Male youth
 66" (1676 mm)

 Women
 70" (1758 mm)
 Female youth
 60" (1524 mm)

Ordering Information

 $\mbox{HydroPanel}^{\mbox{\tiny @}}\mbox{ II with e420 Temperature/Pressure Combination Valve and Metal Lever Handle}$

HydroPanel® II with Fixed Showerhead and Soap Dish	4504210E
HydroPanel® II with Fixed Showerhead less Soap Dish	4504211E
HydroPanel® II with swivel Showerhead and Soap Dish	4504212E
HydroPanel® II with swivel Showerhead less Soap Dish	4504213E
HydroPanel® II with Hand Shower, VB with Soap Dish	4504214E
HydroPanel® II with Hand Shower, VB less Soap Dish	4504215E

Typical Specification ■

Surface mount shower system shall be of a brushed 18 gauge 304 stainless steel. Valve shall be of cast brass construction. It should have a combination T/P cartridge to respond quickly to pressure and temperature changes to maintain the user adjusted bathing temperature. Valve shall have metal-to-metal limit stop. Valve shall meet the performance requirements of CSA B125 and ASSE 1016 type T/P.

Surface mount shower system shall be Powers 450421_E. Any alternate must have written approval before bidding.

ENGINEERING APPROVAL
Project:
Contractor:
Architect/Engineer:





A Watts Water Technologies Company