Hydro**Panel II**™



SYSTEMS SURFACE SHOWER MOUNT



HYDROPANEL SHOWER **YSTEMS**



SERIES 410 Contains concealed pressure-balancing mixing valve. For heavy duty usage.

MODEL NUMBER 450-0420



Contains concealed combination T/P mixing valve. For heavy duty usage.

MODEL NUMBER 450-4200 See back page for complete product listings.



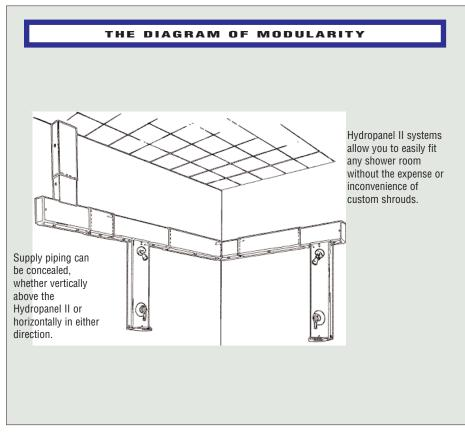
Contains concealed combination T/P mixing valve. For normal usage.

MODEL NUMBER 450-7100

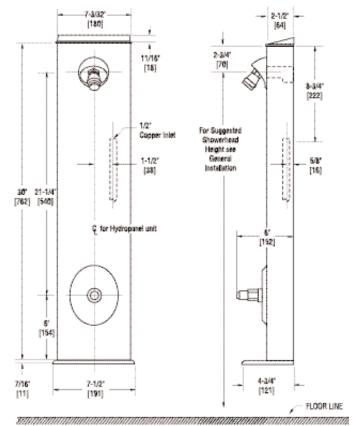


SERIES 900 Contains concealed pressure-balancing mixing valve. For normal usage.

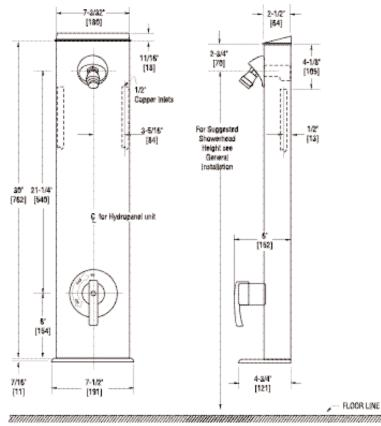
MODEL NUMBER 450-4002



HYDROPANEL II. MODULAR. DURABLE.



MODEL NUMBER 450-4000M



MODEL NUMBER 450-4000

Where in-wall piping does not exist or is impractical, specify Hydropanel II concealed shower systems. Designed for complete shower room or single shower installations, the Hydropanel II is an attractive, single unit stainless steel shower system.



MODEL NUMBER 450-4103

Fixed-position (shown below) and ball-joint swivel showerheads are available. Both are vandal resistant and feature adjustable spray patterns.

Handheld showers are also available and include a 18" (457mm) slidebar for flexible positioning. Handheld showers meet ADA requirements.



HYDROGUARD ESP ELECTRONIC SENSOR

Available in infrared and electronic soft touch models, ESP Hydropanel II shower systems combine Hydropanel II convenience with electronic sensor plumbing.

Both infrared and soft touch models arrive with the sensor assembly pre-mounted and solenoid pre-piped in the panel, so special openings are unnecessary in shower area walls.



ADA Compliant.

Infrared ESP Hydropanel II shower systems rely on infrared technology to sense the presence of a user and to immediately turn on a water supply. The shower automatically shuts off when the bather steps out of the invisible beam of infrared light or when the maximum run time is reached.



INFRARED SENSOR

With a pre-mounted infrared sensor assembly and pre-piped solenoid, the ESP infrared Hydropanel II offers true "touchless" operation for years of trouble-free operation. All Hydroguard ESP Piezo Shower Systems comply with ADA requirements.

MODEL NUMBER 450-5000

Soft Touch ESP Piezo Hydropanel II shower systems also rely on sensor technology — but in a slightly different way. Hydroguard ESP Piezo showers are not mechanical. The proximity touch merely activates sensor, which sends an electronic pulse to the solenoid valve signalling it to open (or close), allowing tempered water to flow to the showerhead. Once the shower is activated, it can run its full timed cycle, or the soft touch can be depressed again to shut off the shower. Programming locks repeat cycling to prevent the damaging effects of water hammer. Piezo soft touch showers can be used with individual control boxes or the group control box, which allows centralized control of up to 8 showers and customization of timing.



SOFT TOUCH PROXIMITY

With a pre-mounted ESP Piezo soft touch sensor and pre-piped solenoid, the ESP Piezo Hydropanel II ensures years of trouble-free operation. Piezo soft touch showers are also available with a handshower and glide bar option.

MODEL NUMBER 450-5100

Dirt and water slide off chrome-plated, tilted end cap.


Single unit stainless steel panel with easy-to-access, prefabricated shower system components.

Concealed mixing valves: pressure-balancing, thermostatic, metering, and solenoid valves

Single handle lever control meets ADA requirements†.



Optional stainless steel soap dish.



Vandal-resistant fasteners.

Adjustable showerhead fixed or balljoint swivel (pictured) or handshower.

> Concealed copper piping.

Valve face plate with color indication*.



MODEL NUMBER 450-4002

* Not applicable for ESP infrared or Piezo models † Infrared, Piezo, 410, e420 and e700 series models also meet ADA requirements.

Special Hydropanel II shower systems are built and priced upon application.

When we designed our Hydropanel II concealed shower systems for areas where in-wall piping does not exist, we created them with this paradox in mind: Every shower room is different, every shower room is the same.

Modularity. Each shower room has different requirements, and that's the reason for Hydropanel II's modular design. With so many options in stock, it's as if you can design a custom Hydropanel II. The modularity of the Hydropanel II allows it to conceal all vertical and horizontal piping no matter the configuration or the spacing between shower panels. Modular components include: • Shower panel end cap with removable piping passage

HYDROPANEL II SHOWER SYSTEMS THINK POWERS FOR SHOWERS.

Interlocking shroud extensions in a variety of sizes . Shrouding that installs vertically or horizontally.

ADA Compliance. Hydroguard ESP showers and faucets are designed to comply with the accessibility requirements of the Americans with Disabilities Act — for both retrofit and new construction.

Durability. Every institutional shower room in existence requires durable shower With stainless steel shrouds, vandalresistant fasteners, and commercial grade mixing valves, Powers Hydropanel II stands up to the tough punishment dealt out in schools, factories, healthcare facilities, healthclubs, and older, remodeled buildings.

Convenience. Every shower room demands systems that are easy to install, service, and clean. The Hydropanel II's prepiped panel installs quickly with just three Adaptors and shroud extensions are modular for fast installation and servicing. exclusive mixing valve options resist lime and dirt to minimize maintenance. And the streamlined panel design is easier to clean and keep clean.

ORDERING INFORMATION

All components of Hydropanel II are backed by a limited warranty against product defects.

HYDROPANEL II with HydroGuard® 410 Pressure Balancing Valves with Metal Lever Handle

MODEL	DESCRIPTION	
450 0416	Fixed showerhead & soap dish	
450 0417	Fixed showerhead, less soap dish	
450 0418	Swivel showerhead & soap dish	
450 0419	Swivel showerhead, less soap dish	
450 0420	Hand shower & soap dish	
450 0421	Hand shower, less soap dish	

HYDROPANEL II with HydroGuard® e420 Combination T/P Mixing Valves with Metal Lever Handle

MODEL	DESCRIPTION		
450 4210	Fixed showerhead & soap dish		
450 4211	Fixed showerhead, less soap dish		
450 4212	Swivel showerhead & soap dish		
450 4213	Swivel showerhead, less soap dish		
450 4214	Hand shower & soap dish		
450 4215	Hand shower, less soap dish		
	l		

HYDROPANEL II with Biltmore 900 Pressure Balancing Valves with Metal Lever Handle

MODEL	DESCRIPTION	
450 4000	Fixed showerhead & soap dish	
450 4001	Fixed showerhead, less soap dish	
450 4002	Swivel showerhead & soap dish	
450 4003	Swivel showerhead, less soap dish	
450 4004	Professional hand shower, slide bar & soap dish	
450 4005	Professional hand shower, slide bar, less soap dish	
450 4006	Deluxe hand shower, slide bar & soap dish	
OPTION:		
SUFFIX M	Metering Valve (replaces pressure balancing valve)	
SUFFIX MP	Metering Valve with pressure balancing valve	

HYDROPANEL II with Series e700 Combination T/P Mixing Valves

Will conce of our combination 1/1 William Valves		
MODEL	MODEL	DESCRIPTION
450 7050	450 7100	Fixed showerhead & soap dish
450 7051	450 7101	Fixed showerhead, less soap dish
450 7052	450 7102	Swivel showerhead & soap dish
450 7053	450 7103	Swivel showerhead, less soap dish
450 7054	450 7104	Professional hand shower, slide bar & soap dish
450 7055	450 7105	Professional hand shower, slide bar, less soap dish
450 7056	450 7106	Deluxe hand shower, slide bar & soap dish
450 7057	450 7107	Deluxe hand shower, slide bar & less soap dish
450 7058	450 7108	Professional hand shower, slide bar, fixed showerhead & soap dish
450 7059	450 7109	Professional hand shower, slide bar, swivel showerhead & soap dish
WITH ABS HANDLE	WITH METAL HANDLE	•

HYDROPANEL II ESP Sensor & Piezo Showers

MODEL	DESCRIPTION		
450 100IC03LD	Infrared sensor, standard solenoid, rigid showerhead, individual control and less soap dish		
450 2001C03LD	Piezo sensor, standard solenoid, rigid showerhead, individual control		
450 2001C08LD	Piezo proximity sensor, standard solenoid, Standard hand shower, individual control		
450 2001C06LD	Piezo proximity sensor, standard solenoid, Deluxe hand shower, individual control		

ESP HYDROPANEL shower systems can be specified in numerous product feature combinations. Please refer to price list CPL for a complete listing.

SPECIAL HYDROPANEL II SHOWER SYSTEMS ARE BUILT AND PRICED UPON APPLICATION.



© April 2004 Powers, a division of Watts Water Technologies, Inc. USA Office Phone: 1-800.669.5430 • Canada Office Phone: 1-888.208.8927 www.powerscontrols.com

Form BH v3 0416 Printed in U.S.A.

HYDROPANEL II Modular Shrouding System

HIDRUPANEL II Woodular Shrouding System		
MODEL	DESCRIPTION	
450 4040	Horizontal adaptor kit, 16"	
450 4041	Horizontal adaptor kit, 24"	
450 4042	Horizontal adaptor kit, 48"	
450 4043	Overlay shroud kit, 8"	
450 4044	Overlay shroud kit, 13"	
450 4045	Overlay shroud kit, 16"	
450 4046	Overlay shroud kit, 18"	
450 4047	Overlay shroud kit, 23"	
450 4048	Overlay shroud kit, 28"	
450 4050	Extension shroud kit, 6"	
450 4051	Extension shroud kit, 24"	
450 4049	Corner shroud kit, 10"	
450 4015	Corner end cap	
450 4011	End cap kit	

HYDROPANEL II

Accessible Systems with Diverter

Accomple Cyclemic With Divortor		
MODEL	DESCRIPTION	
450 4103	HYDROPANEL II with fixed showerhead, hand shower, diverter, 900 Series PE valve	
450 4104	HYDROPANEL II with fixed showerhead, hand shower, diverter, 410 Series PE valve	
450 4105	HYDROPANEL II with fixed showerhead, hand shower, diverter, e420 Series combination T/P mixing valve	