

Basket Strainer

Iron Body (ASTM A 126, CLASS B)	Bronze Body (Cont.) (ASTM B 62, C83600)	
Style D 250# Threaded 1/2" – 2"	Style BD 125# Flange 2" – 12"	16
Style DV 250# Threaded ½"– 2"	Style BD 250# Flange 2" – 12"	16
Technical Data	Style BDV 125# Flange 2" – 12"	16
	Style BDV 250# Flange 2" – 12"	
Style KT-7 125# Threaded 3/8" – 3"4	Technical Data	
Technical Data5		
	Nickel Aluminum Bronze Body (ASTM B 148, C95800)	
Style D 125# Flange 2" – 12"6	Style BKF-7 150# Flange 1½"– 12"	18
Style D 250# Flange 2" – 12"6	Technical Data	
Style DV 125# Flange 2" – 12"6		
Style DV 250# Flange 2" – 12"6	Carbon Steel Body (ASTM A 216, Grade WCB)	
Technical Data7	Style SD 300# Threaded 3/8" – 3"	20
	Style SD-K 150# Threaded 3/8" – 3"	
Style GFV 125# Flange 2" – 16"8	Technical Data	
Style GFV 250# Flange 2" – 6"8		
Technical Data9	Style SGFV 150# Flange 2" – 14"	22
	Style SGFV-K 150# Flange 2" – 14"	
Style HLC 125# Flange 2" – 16"10	Style SGFV 300# Flange 2" – 14"	
Technical Data 11	Technical Data	
Ductile Iron Body (ASTM A 536, GRADE 65-45-12)	316 Stainless Steel Body (ASTM A 351, GRADE CF8M)	
Style KF-7 150# Flange 1½"– 12"12	Style SSD 300# Threaded 3/8" – 3"	24
Technical Data	Style SSD-K 150# Threaded 3/8" – 3"	24
	Technical Data	25
Bronze Body (ASTM B 62, C83600)		
Style BGFV 150# Flange 1½" – 12"14	Style SSGFV 150# Flange 2" – 14"	26
Style BGFV 300# Flange 1½" – 12"14	Style SSGFV-K 150# Flange 2" – 14"	
Technical Data15	Style SSGFV 300# Flange 2" – 14"	
	Technical Data	
Pressure Drop Charts States D. DV. DD. DDV. SD. SD. V. SSD. and SSD. V.		20
Styles D, DV, BD, BDV, SD, SD-K, SSD, and SSD-K		
Styles GFV, HLC, BGFV, SGFV, SGFV-K, SSGFV, and SSG		
Style KT-7		3U 31
SIVIE N I= /		3.1



Style D & DV

Basket Strainer
Cast Iron (ASTM A 126, Class B)
250 lb. Threaded



 $\frac{1}{2}$ " - $\frac{1}{2}$ " supplied with a threaded cover.



2" supplied with a bolted cover.

Cast Iron Basket Strainer

APPLICATIONS

Steam, water, oil or gas where protection from foreign matter in a pipeline is required.

CONSTRUCTION

The Keckley Style D strainers are constructed from rugged cast iron castings that are machined to exacting specifications.

FEATURES

The Keckley Style D & DV strainers feature a machined basket seat to minimize particle bypass. The Style D strainer in sizes 1-1/2" and smaller, use a threaded bushing to seat the basket screen in the body. In the 2" size strainer, a synthetic fiber gasket is compressed between the body and cover for maximum strength and durability. All Keckley Style D & DV strainers are furnished standard with a tapped and plugged NPT drain connection.

BASKETS

Standard baskets are 304 stainless steel and are spot welded for maximum strength. Different size perforations and meshes are available in stainless steel, monel, and brass to meet specific media requirements. If media is not indicated, screens for *water* will be supplied.

CLEANING

Cleaning of the Style D strainer is accomplished by removing the cover and pulling out the basket. The Style DV basket has an open bottom and is cleaned by blowing trapped material out through the blow-off connection similar to a "Y" type strainer. **Warning:** See Maintenance Instructions on page S6 of the Strainer Information Section for additional precautions and detailed information on servicing the strainer.

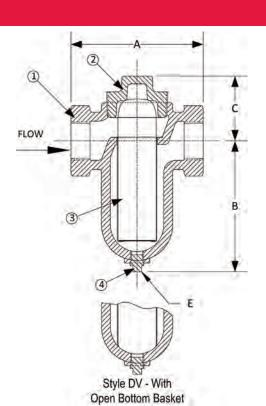
WORKING PRESSURES - NON SHOCK

NOM. RATING	MEDIA	1/2" to 2"	15 mm to 50 mm
250# (Threaded)	STEAM	250 PSI @ 406°F	1724 KPa @ 208°C
250# (Tilleaded)	W.O.G.	400 PSI @ 150°F	2759 KPa @ 66°C

GOVERNMENT/MILITARY SPECIFICATIONS

Style D & DV cast iron threaded basket strainers meet or exceed government specification WW-S-2739 (Supersedes MIL-S-16293).





Style D & DV

www.mmcontrol.com/Keckley.php

Basket Strainer, 250 lb. Threaded Cast Iron (ASTM A 126, Class B)

	PARTS LIST							
ITEM DESCRIPTION MATERIAL								
1	Body	Cast Iron (ASTM A 126, Class B)						
2	Cover Cap*	Malleable Iron						
3	Basket	Stainless Steel (304)						
4	Pipe Plug	Cast Iron						

^{*2&}quot; Size has a bolted cap with gasket.

STANDARD SCREENS SUPPLIED

QI.	7F			SC	REEN PE	RFORA	TION	
SIZE		SCREEN	FOR STEAM		OPEN	FOR LIQUID		OPEN
in	mm	GAGE	in	mm	AREA	in	mm	AREA
1/2 to 2	15 to 50	28	1/32	0.8	29%	3/64	1.2	33%

Standard screens supplied are for liquid service, unless otherwise specified. Options: Other meshes, perforations, and screen materials are available.

CI.	75				DIMEN	ISIONS				WEI	PUTC
SIZE		,	A .	E	3	(C	E		WEIG	סוחט
in	mm	in	mm	in	mm	in	mm	in	mm	lbs	kgs
1/2	15	5-1/8	130	4-5/8	118	2-13/16	71	3/8	10	6	3
3/4	20	5-1/8	130	4-5/8	118	2-13/16	71	3/8	10	6	3
1	25	5-1/8	130	4-5/8	118	2-13/16	71	3/8	10	6	3
1-1/4	32	6-1/2	165	6-7/16	164	2-3/4	70	3/8	10	16	7
1-1/2	40	6-1/2	165	6-7/16	164	2-3/4	70	3/8	10	16	7
2	50	8-3/4	222	3-15/16	100	5-1/4	133	1/2	15	20	9

Certified dimensional drawings are available upon request.

FLOW COEFFICIENTS

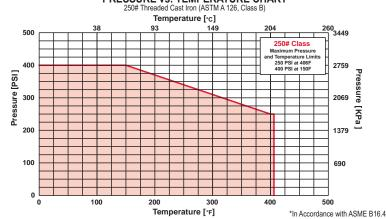
Size	C _v	Size	C _v	Size	C _v
1/2"	19.9	1"	19.9	1-1/2"	35.4
3/4"	19.9	1-1/4"	35.4	2"	55.7

TOTAL SCREEN AREA

l	Size	(in²)	Size	(in²)	Size	(in²)
	1/2"	20.26	1"	20.26	1-1/2"	34.91
l	3/4"	20.26	1-1/4"	34.391	2"	39.45

*See DETERMINING RATIOS on page \$5 of the Strainer Information Section for calculating NET FREE AREA of the screen to inside pipe area.

PRESSURE vs. TEMPERATURE CHART



B3

[†]This table reflects only the nearest metric equivalents.



Style KT-7

Basket Strainer
Cast Iron (ASTM A 126, Class B)
125 lb. Threaded



Cast Iron Basket Strainer

APPLICATIONS

Water, oil or gas where protection from foreign matter in a pipeline is required.

CONSTRUCTION

The Keckley Style KT-7 strainers are constructed from rugged cast iron castings and are machined to exacting specifications.

FEATURES

The Keckley threaded KT-7 strainers feature a machined basket seat to minimize particle bypass. The Style KT-7 is furnished with a Buna-N o-ring and is limited to 150°F. Keckley threaded Style KT-7 strainers have knobs for quick opening. All units are furnished standard with a tapped and plugged NPT drain connection.

BASKETS

Standard baskets are 304 stainless steel and are spot welded for maximum strength. Different size perforations and meshes are available in stainless steel, monel, and brass to meet specific media requirements. If media is not indicated, screens for *water* will be supplied.

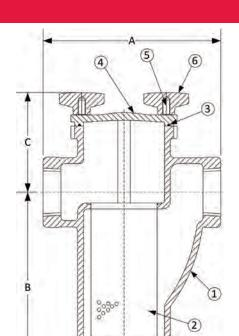
CLEANING

Cleaning of the Style KT-7 strainer is accomplished by removing the cover and pulling out the basket. **Warning:** See Maintenance Instructions on page S6 of the Strainer Information Section for additional precautions and detailed information on servicing the strainer.

NOM. RATING MEDIA		3/8" to 3"	10 mm to 80 mm
125# (Threaded)	W.O.G.	200 PSI @ 150°F	1379 KPa @ 66°C



800-876-0036



Style KT-7

www.mmcontrol.com/Keckley.php

Basket Strainer, 125 lb. Threaded Cast Iron (ASTM A 126, Class B)

	PARTS LIST							
ITEM	DESCRIPTION	MATERIAL						
1	Body	Cast Iron (ASTM A 126, Class B)						
2	Basket	Stainless Steel (304)						
3	O-ring	Buna-N (Max Temperature 150°F)						
4	Cover	Cast Iron (ASTM A 126, Class B)						
5	Studs	Carbon Steel (ASTM A 193, Grade B7)						
6	Knobs	Cast Iron (ASTM A 126, Class B)						
7	Plug	Cast Iron (ASTM A 126, Class B)						

STANDARD SCREENS SUPPLIED

	IZE		SCRI	EEN PERF	ORATION
		SCREEN	FOR L	.IQUID	OPEN
in	mm	GAGE	in	mm	AREA
3/8 to 3	10 to 80	28	1/16	1.6	30%
0.00					

Options: Other meshes, perforations, and screen materials are available.

SI.	SIZE		DIMENSIONS								WEIGHTS	
31/			4	E	3	(ı		WEIGHTO		
in	mm	in	mm	in	mm	in	mm	in	mm	lbs	kgs	
3/8	10	4-9/16	116	4	102	3-1/8	79	3/8	10	8	4	
1/2	15	4-9/16	116	4	102	3-1/8	79	3/8	10	8	4	
3/4	20	4-9/16	116	4	102	3-1/8	79	3/8	10	8	4	
1	25	5-5/16	135	4-7/8	124	3	76	3/8	10	10	5	
1-1/4	32	6-5/16	160	6-1/2	165	4-1/8	105	1/2	15	17	8	
1-1/2	40	6-5/16	160	6-1/2	165	4-1/8	105	1/2	15	17	8	
2	50	8-1/4	210	7-7/8	200	4-3/4	121	3/4	20	30	14	
2-1/2	65	9-5/8	245	8-3/4	222	4	102	1	25	34	15	
3	80	11-1/4	286	11-3/8	289	5-7/8	149	1	25	42	19	

Certified dimensional drawings are available upon request.

FLOW COEFFICIENTS

Size	C _v	Size	C _v	Size	C _v
3/8"	15	1"	24	2"	70
1/2"	15	1-1/4"	44	2-1/2"	121
3/4"	15	1-1/2"	44	3"	158

TOTAL SCREEN AREA

Size	(in²)	Size	(in²)	Size	(in²)
3/8"	12.56	1"	20.17	2"	67.75
1/2"	12.56	1-1/4"	40.23	2-1/2"	75.57
3/4"	12.56	1-1/2"	40.23	3"	132.89

*See DETERMINING RATIOS on page \$5 of the Strainer Information Section for calculating NET FREE AREA of the screen to inside pipe area.

> 3400 Cleveland Street Skokie, Illinois 60076

[†]This table reflects only the nearest metric equivalents.



Style D & DV

Basket Strainer Cast Iron (ASTM A 126, Class B) 125 lb. & 250 lb. Flanged



Cast Iron Basket Strainer

APPLICATIONS

Steam, water, oil or gas where protection from foreign matter in a pipeline is required.

CONSTRUCTION

The Keckley Style D & DV strainers are constructed from rugged cast iron castings that are machined to exacting specifications. These bodies have drilled flanges that are in accordance with ASME B16.1.

FEATURES

The Keckley Style D & DV strainers feature a machined basket seat to minimize particle bypass. All sizes have a bolted top cover flange for ease in basket removal. The gasket is a synthetic fiber gasket is compressed between the body and cover for maximum strength and durability. All Keckley Style D & DV strainers are furnished standard with a tapped and plugged NPT drain connection.

BASKETS

Standard baskets are 304 stainless steel and are spot welded for maximum strength. Different size perforations and meshes are available in stainless steel, monel, and brass to meet specific media requirements. If media is not indicated, screens for *water* will be supplied.

CLEANING

Cleaning of the Style D strainer is accomplished by removing the cover and pulling out the basket. The Style DV basket has an open bottom and is cleaned by blowing trapped material out through the blow-off connection similar to a "Y" type strainer. **Warning:** See Maintenance Instructions on page S6 of the Strainer Information Section for additional precautions and detailed information on servicing the strainer.

WORKING PRESSURES - NON SHOCK

NOM. RATING	MEDIA	2" to 12"	50 mm to 300 mm
125# F.F. & D	STEAM	125 PSI @ 450°F	862 KPa @ 232°C
(STANDARD FLANGE)	W.O.G.	200 PSI @ 150°F	1379 KPa @ 66°C
NOM. RATING	MEDIA	2" to 12"	50 mm to 300 mm
NOM. RATING 250# R.F. & D	MEDIA STEAM	2" to 12" 250 PSI @ 450°F	50 mm to 300 mm 1724 KPa @ 232°C

GOVERNMENT/MILITARY SPECIFICATIONS

Style D & DV cast iron flanged basket strainers meet or exceed government specification WW-S-2739 (Supersedes MIL-S-16293).



MOTH B S

Style D & DV

Basket Strainer, 125 lb. & 250 lb. Flanged Cast Iron (ASTM A 126, Class B)

	PARTS LIST								
ITEM	DESCRIPTION	MATERIAL							
1	Body	Cast Iron (ASTM A 126, Class B)							
2	Basket	Stainless Steel (304)							
3	Gasket	Composition							
4	Cover	Cast Iron (ASTM A 126, Class B)							
5	Pipe Plug	Malleable Iron							
6	Hex Head Cap Screws	Steel							

STANDARD SCREENS SUPPLIED

ei.	ZE			SCREEN PERFORATION								
31	Z E	SCREEN	FOR S	TEAM	OPEN	OPEN FOR LIQUID						
in	mm	GAGE	in	mm	AREA	in	mm	AREA				
2 to 5	50 to 125	28	1/16	1.6	30%	1/8	3.2	43%				
6 to 8	150 to 200	24	1/8	3.2	43%	1/8	3.2	43%				
10 to 12	250 to 300	20	1/8	3.2	43%	1/8	3.2	43%				

Standard screens supplied are for **liquid service**, unless otherwise specified. Options: Other meshes, perforations, and screen materials are available.

						DIMEN	SIONS						WEIG	PUTE	
SI	ZE		-	A		Е	3	(l l		1	WEI	סוחכ	
		12	5#	25	0#	125# 8	ß 250#	125# 8	ß 250#	125# 8	ß 250#	12	:5#	25	0#
in	mm	in	mm	in	mm	in	mm	in	mm	in	mm	lbs	kgs	lbs	kgs
2	50	8	203	8-1/2	216	3-15/16	100	5-1/4	133	1/2	15	23	10	29	13
2-1/2	65	9	229	9-5/8	245	4	102	6	152	1/2	15	33	15	42	19
3	80	10	254	10-3/4	273	5	127	7	178	1/2	15	45	21	55	25
4	100	13-1/4	337	13-7/8	352	6-3/4	171	9-1/2	241	1/2	15	116	53	122	55
5	125	16-7/8	429	17-3/4	451	9-7/8	251	12	305	3/4	20	165	75	195	88
6	150	17	432	17-7/8	454	9-7/8	251	12	305	3/4	20	175	79	211	96
8	200	22-1/4	565	23-1/4	591	13-3/4	349	14	356	3/4	20	345	156	410	186
10	250	26	660	27-3/8	695	17	432	18	457	3/4	20	688	312	748	339
12	300	30-1/4	768	31-3/4	806	20-5/8	524	21	533	2	50	1135	515	1285	583

Certified dimensional drawings are available upon request.

Style DV has a bottom

blow off with an open bottom basket.

FLOW COEFFICIENTS

Size	C _v	Size	C _v	Size	C _v
2"	55.7	4"	208.7	8"	784.3
2-1/2"	88.5	5"	354.2	10"	1208.0
3"	123.3	6"	430.1	12"	1868.9

TOTAL SCREEN AREA

Size	(in²)	Size	(in²)	Size	(in²)
2"	39.45	4"	152.58	8"	529.98
2-1/2"	51.66	5"	295.54	10"	808.58
3"	84.84	6"	295.54	12"	1252.0

*See DETERMINING RATIOS on page S5 of the Strainer Information Section for calculating NET FREE AREA of the screen to inside pipe area.

Temperature [*C] 125# & 250# Flanged Class (Flon (AS IM A 126, Class 8) Temperature [*C] 1400 125# Class Maximum Pressure and Taximum Pressure and Taxi

PRESSURE vs. TEMPERATURE CHART

[†]This table reflects only the nearest metric equivalents.



Style GFV

Basket Strainer
Cast Iron (ASTM A 126, Class B)
125 lb. & 250 lb. Flanged



Cast Iron Basket Strainer

APPLICATIONS

Steam, water, oil or gas where protection from foreign matter in a pipeline is required.

CONSTRUCTION

The Keckley Style GFV strainers are constructed from rugged cast iron castings that are machined to exacting specifications. These bodies have drilled flanges that are in accordance with ASME B16.1.

FEATURES

The Keckley Style GFV strainers feature a basket with an angular cutaway design to allow straight through flow and extremely low pressure loss. All sizes have a bolted top cover flange for ease in basket removal. The gasket is a synthetic fiber and is compressed between the body and cover for maximum strength and durability. Keckley Style GFV strainers are furnished standard with a tapped and plugged NPT drain connection.

BASKETS

Standard baskets are 304 stainless steel and are spot welded for maximum strength. Different size perforations and meshes are available in stainless steel, monel, and brass to meet specific media requirements. If media is not indicated, screens for *water* will be supplied.

CLEANING

Cleaning of the Style GFV strainer is accomplished by removing the cover and pulling out the basket. **Warning:** See Maintenance Instructions on page S6 of the Strainer Information Section for additional precautions and detailed information on servicing the strainer.

WORKING PRESSURES - NON SHOCK

NOM. RATING	MEDIA	2" to 12"	50 mm to 300 mm
	STEAM	125 PSI @ 450°F	862 KPa @ 232°C
125# F.F. & D	W.O.G.	200 PSI @ 150°F	1379 KPa @ 66°C
(STANDARD FLANGE)	MEDIA	14" and UP	350 mm and UP
(STANDARD FLANGE)	STEAM	100 PSI @ 353°F	690 KPa @ 178°C
	W.O.G.	150 PSI @ 150°F	1035 KPa @ 66°C
NOM. RATING	MEDIA	2" to 6"	50 mm to 150 mm
250# R.F. & D	STEAM	250 PSI @ 450°F	1724 KPa @ 232°C
(EX. HEAVY FLANGE)	W.O.G.	500 PSI @ 150°F	3449 KPa @ 66°C

GOVERNMENT/MILITARY SPECIFICATIONS

Style GFV cast iron flanged basket strainers meet or exceed government specification WW-S-2739 (Supersedes MIL-S-16293).



800-876-0036

Style GFV

www.mmcontrol.com/Keckley.php

Basket Strainer, 125 lb. & 250 lb. Flanged Cast Iron (ASTM A 126, Class B)





Sizes 8" and up have side drain

blow-off hole.

STANDARD SCREENS SUPPLIED

QI.	ZE							
5	ZL.	SCREEN	FOR S	TEAM	OPEN	FOR L	.IQUID	OPEN
in	mm	GAGE	in	mm	AREA	in	mm	AREA
2 to 3	50 to 80	28	1/16	1.6	30%	1/8	3.2	43%
4 to 16	100 to 400	24 - 20	1/8	3.2	43%	1/8	3.2	43%

Standard screens supplied are for **liquid service**, unless otherwise specified. Options: Other meshes, perforations, and screen materials are available.

									DIMEN	ISIONS							
SIZ	ZE		-	Ą		В С										Е	
		12	5#	250	O#	125# 250#		12	5#	25	0#	12	5#	250#			
in	mm	in	mm	in	mm	in	mm	in	mm	in	mm	in	mm	in	mm	in	mm
2	50	8	203	8-1/2	216	6	152	3-7/8	98	3-1/2	89	5-1/4	133	3/4	20	1/2	15
2-1/2	65	8-1/4	210	9-1/4	235	7	178	5-3/4	146	3-3/4	95	5-1/4	133	3/4	20	3/4	20
3	80	9-3/4	248	9-1/2	241	8-1/4	210	5-3/4	146	4-1/4	108	5-1/4	133	3/4	20	3/4	20
4	100	11-1/2	292	11-13/16	300	9	229	8-9/16	217	4-3/4	121	6	152	1	25	1	25
5	125	13-1/8	333	15-3/8	391	9-3/4	248	10-1/2	267	6	152	7-3/4	197	1	25	1	25
6	150	14-3/4	375	15-1/2	394	10-1/2	267	10-1/2	267	6-1/4	159	7-3/4	197	1	25	1	25
8	200	18-1/2	470	Se	00	12-3/4	324	Se	20	9	229	9/	ee	1-1/2	40	9	ee
10	250	20-1/8	511			14-3/4	375			10-3/4	273			1-1/2	40		
12	300	26-1/4	667	Style D	200 ID.	17-1/2	445	Style D	200 ID.	13-1/2	343	Style D	200 ID.	2	50	1 Siyle D	250 lb.
14	350	30-1/4	768	Conquit	Footory	23-1/2	591	Conquit	Footony	14-1/4	362	Conquit	Footony	3	80	Conquit	f Eastary
16	400	33-1/8	841	Consult	raciory	24-1/4	616	Consult	Factory	15	381	Consult	Factory	3	80	Consult	: Factory

Consult factory for sizes not shown.

В

Certified dimensional drawings are available upon request.

[†]This table reflects only the nearest metric equivalents.

	WEIGHTS												
Size 2" 2-1/2" 3" 4" 5" 6" 8" 10" 12" 14" 1										16"			
125	lbs	23	33	44	67	88	120	220	353	523	814	1041	
123	kgs	10	15	20	30	40	54	100	160	237	369	472	
250	lbs	29	53	65	107	187	224		2002	tulo D	250 lh		
200	kgs	13	24	29	49	85	102	See Style D 250 lb.					

FLOW COEFFICIENTS

Size	C _v	Size	C _v	Size	C _v	Size	C _v
2"	42.7	4"	276.7	8"	1486.3	14"	7984.8
2-1/2"	77.5	5"	442.7	10"	3051.6	16"	9565.9
3"	120.2	6"	743.1	12"	4980.6		

TOTAL SCREEN AREA

Size	(in²)	Size	(in²)	Size	(in²)	Size	(in²)
2"	29.27	4"	108.44	8"	310.03	14"	1141.87
2-1/2"	45.11	5"	142.29	10"	457.06	16"	1428.51
3"	78.20	6"	176.75	12"	691.07		

*See DETERMINING RATIOS on page \$5 of the Strainer Information Section for calculating NET FREE AREA of the screen to inside pipe area.

PRESSURE vs. TEMPERATURE CHART 125# & 250# Flanged Cast Iron (ASTM A 126, Class B) Suitable for use with pipe sizes up to 12" Temperature [°C] 260 4138 600 125# Class 250# Class 400 2759 Pressure [PSI] 300 2069 1379 100 690 Temperature [°F] *In Accordance with ASME B16.1



Style HLC

Basket Strainer Cast Iron (ASTM A 126, Class B) 125 lb. Flanged Clamp Cover



Cast Iron Basket Strainer

APPLICATIONS

The Keckley Style HLC is designed for liquid service where a quick open cover and protection from foreign matter in low pressure pipelines is required.

CONSTRUCTION

The Keckley Style HLC strainers are constructed from rugged cast iron castings and are machined to exacting specifications. These bodies have drilled flanges that are in accordance with ASME B16.1.

FEATURES

The Keckley Style HLC strainers feature a basket with an angular cutaway design to allow straight through flow and extremely low pressure loss. All sizes have a quick opening clamped cover for ease in basket removal. The Style HLC has an o-ring that is compressed between the body and cover for a positive shut off and to maximize durability. Keckley Style HLC strainers are furnished standard with a tapped and plugged NPT drain connection.

BASKETS

Standard baskets are 304 stainless steel and are spot welded for maximum strength. Different size perforations and meshes are available in stainless steel, monel, and brass to meet specific media requirements.

CLEANING

Cleaning of the Style HLC strainer is accomplished by removing the cover and pulling out the basket. **Warning:** See Maintenance Instructions on page S6 of the Strainer Information Section for additional precautions and detailed information on servicing the strainer.

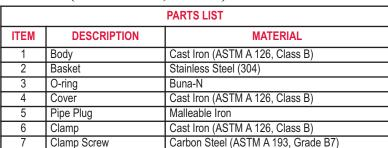
NOM. RATING	MEDIA	2" to 4"	50 mm to 100 mm
		60 PSI @ 150°F	414 KPa @ 66°C
	RECOMMENDED FOR LIQUID SERVICE ONLY	5" to 8"	125 mm to 200 mm
125# F.F. & D.		40 PSI @ 150°F	276 KPa @ 66°C
(STANDARD FLANGE)		10" & 12"	250 mm & 300 mm
(STANDARD FLANGE)		100 PSI @ 150°F	690 KPa @ 66°C
		14" & 16"	350 mm & 400 mm
		6 PSI @ 150°F	41 KPa @ 66°C



Style HLC

www.mmcontrol.com/Keckley.php

Basket Strainer, 125 lb. Flanged Cast Iron (ASTM A 126, Class B)



STANDARD SCREENS SUPPLIED

ei.	ZE		SCREEN PERFORATION				
31	<u> </u>	SCREEN	FOR L	.IQUID	OPEN		
in	mm	GAGE	in	mm	AREA		
2 to 3	50 to 80	28	3/64	1.2	33%		
4 to 16	100 to 400	24 - 20	1/8	3.2	43%		

Options: Other meshes, perforations, and screen materials are available.

(a)	7
2	(0 0 0)
В	00
→	
→ A →	Sizes 8" and up have side drain
*10" & 12" Utilize a set of (2) Clamps.	blow-off holes.

SIZ	7E				DIMEN	ISIONS				WEIGHTS	
314	4E		1	E	3	(C	E		WEIGHTO	
in	mm	in	mm	in	mm	in	mm	in	mm	lbs	kgs
2	50	8	203	6	152	6-1/2	165	3/4	20	26	12
2-1/2	65	8-1/4	210	7	178	6-3/4	171	3/4	20	37	17
3	80	9-3/4	248	8-1/4	210	7-3/4	197	3/4	20	50	23
4	100	11-1/2	292	9	229	9	229	1	25	74	34
5	125	13-1/8	333	9-3/4	248	10	254	1	25	97	44
6	150	14-3/4	375	10-1/2	267	10-1/2	267	1	25	131	59
8	200	18-1/2	470	12-3/4	324	13-3/4	349	1	25	236	107
10	250	20-1/8	511	14-3/4	375	14-1/4	362	1-1/2	40	382	173
12	300	26-1/4	667	17-1/2	445	17-1/4	438	1-1/2	40	783	355
14	350	30-1/4	768	23-1/4	591			2	50	864	392
16	400	33-1/8	841	24-1/4	616			2	50	1106	502

Certified dimensional drawings are available upon request.

FLOW COEFFICIENTS

Size	C _v	Size	C _v	Size	C _v
2"	42.7	5"	442.7	12"	4980.6
2-1/2"	77.5	6"	743.1	14"	7984.8
3"	120.2	8"	1486.3	16"	9656.9
4"	276.7	10"	3051.6		

TOTAL SCREEN AREA

I	Size	(in²)	Size	(in²)	Size	(in²)
	2"	29.27	5"	142.29	12"	691.07
Ī	2-1/2"	45.11	6"	176.75	14"	1141.87
	3"	78.20	8"	310.03	16"	1428.51
ľ	4"	108.44	10"	457.06		

*See DETERMINING RATIOS on page S5 of the Strainer Information Section for calculating NET FREE AREA of the screen to inside pipe area.

Working Pressure - Non Shock Water Service

Special Double Clamp

10" to 12"......100 psi - 150°F

Consult factory for higher pressure and temperature limits.

B11

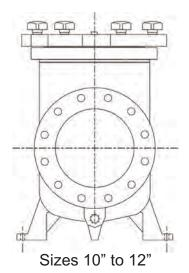
[†]This table reflects only the nearest metric equivalents.

Style KF-7

Basket Strainer
Ductile Iron (ASTM A 536, Grade 65-45-12)
150 lb. Flanged



Sizes 11/2" to 8"



Cast Ductile Iron Basket Strainer

APPLICATIONS

Water, oil or gas where protection from foreign matter in a pipeline is required.

CONSTRUCTION

The Keckley Style KF-7 strainers are constructed from rugged cast ductile iron castings and are machined to exacting specifications. These bodies have drilled flanges that are in accordance with ASME B16.42.

FEATURES

The Keckley Style KF-7 strainers feature a machined basket seat to minimize particle bypass. All sizes have knob type fasteners securing the cover flange for tool free ease in basket removal. The Keckley Style KF-7 features a Buna-N o-ring that is compressed between the body and cover for maximum strength and durability and is limited to 150°F. All Keckley Style KF-7 strainers are furnished standard with a tapped and plugged NPT connection.

BASKETS

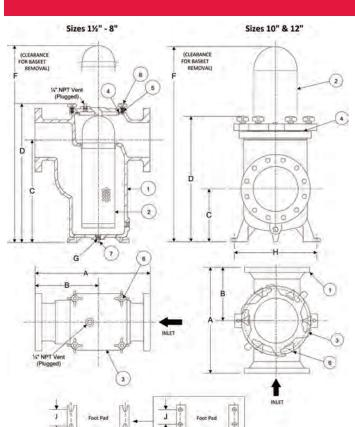
Standard baskets are 304 stainless steel and are spot welded for maximum strength. Different size perforations and meshes are available in stainless steel, monel, and brass to meet specific media requirements.

CLEANING

Cleaning of the Style KF-7 strainer is accomplished by removing the cover and pulling out the basket. **Warning:** See Maintenance Instructions on page S6 of the Strainer Information Section for additional precautions and detailed information on servicing the strainer.

NOM. RATING	MEDIA	1-1/2" to 12"	40 mm to 300 mm
150# F.F. & D. (STANDARD FLANGE)	W.O.G.	200 PSI @ 100°F	1379 KPa @ 38°C





Style KF-7

Basket Strainer, 125 lb. Flanged Ductile Iron (ASTM A 536, Grade 65-45-12)

	PARTS LIST						
ITEM	DESCRIPTION	MATERIAL					
1	Body	Ductile Iron (ASTM A 536, Grade 65-45-12)					
2	Basket	Stainless Steel (304)					
3	Cover	Ductile Iron (ASTM A 536, Grade 65-45-12)					
4	O-ring	Buna-N (Max Temperature 150°F)					
5	Stud	Carbon Steel (ASTM A 193, Grade B7)					
6	Knob	Steel					
7	Body Plug	Cast Iron					

^{*}Denotes Spare Parts.

STANDARD SCREENS SUPPLIED

QI.	ZE		SCRI	EN PERF	ORATION
5	<u> </u>	SCREEN	FOR L	.IQUID	OPEN
in	mm	GAGE	in	mm	AREA
1-1/2 to 12	40 to 300	28 - 24	1/8	3.2	43%

Options: Other meshes, perforations, and screen materials are available.

Dino	Size							DIME	NSION						
ripe	Size		A	E	3	(3	[)		F	(3	Н	
in	mm	in	mm	in	mm	in	mm	in	mm	in	mm	in	mm	in	mm
1-1/2	40	10.25	260	5.63	143	7.00	178	11.00	279	16	406	1/4	8	5.5	140
2	50	10.50	267	5.75	146	6.63	168	10.25	260	20	508	1/2	15	5.5	140
2-1/2	65	11.63	295	6.63	168	7.88	200	11.88	302	23	584	3/8	10	6.5	165
3	80	13.13	334	7.25	184	9.25	235	13.75	349	27	686	3/8	10	7.0	178
4	100	16.75	426	9.38	238	9.00	229	14.75	375	29	737	1/2	15	10.00	254
6	150	19.63	499	10.81	275	15.75	400	24.00	610	46	1168	1/2	15	10.00	254
8	200	27	686	16.00	406	27.00	686	36.187	919	61	1549	1/2	15	15.75	400
10	250	23	584	11.00	279	12.19	310	25.00	635	47	1194			19.00	483
12	300	27.25	692	13.13	334	16.75	426	31.00	787	67	1702			23.00	584

Pipe	Size				DIMENSION			WEIGHT	
1 ipc	OIZC		J	Flow Coefficients (C _v)	Total Screen Area (in²)	O-Ring Type	Number of Knobs		
in	mm	in	mm	riow docincients (ov)	Total Golden Area (iii)	O-King Type	Number of Knobs	lbs	kgs
1-1/2	40	2.50	64	46	37.78	Buna-N	4	17	8
2	50	2.50	64	73	60.78	Buna-N	4	31	14
2-1/2	65	2.88	73	125	78.53	Buna-N	4	47	21
3	80	3.13	80	180	115.33	Buna-N	4	76	34
4	100	3.88	99	350	172.18	Buna-N	4	125	57
6	150	5.10	127	900	352.50	Buna-N	6	200	91
8	200	8.50	216	1400	1091.48	Buna-N	8	285	129
10**	250			2300	486.30	Buna-N	6	420	191
**	300			3200	580.27	Buna-N	6	550	250

^{**}Mounting Hole Ø is 1" Nominal, 1" Thick.

KECKLEY COMPANY • 3400 Cleveland Street • Skokie, Illinois 60076

[†]Sizes 6" and larger are furnished with round covers.



Style BGFV

Basket Strainer
Cast Bronze (ASTM B 62, C83600)
150 lb. & 300 lb. Flanged



Cast Bronze Basket Strainer

APPLICATIONS

Steam, water, oil or gas where protection from foreign matter in a pipeline is required.

CONSTRUCTION

The Keckley Style BGFV strainers are constructed from rugged bronze castings that are machined to exacting specifications. These bodies have drilled flanges that are in accordance with ASME B16.24. All flanges come standard with back-faced bolt holes.

FEATURES

The Keckley Style BGFV strainers feature a basket with an angular cutaway design to allow straight through flow and extremely low pressure loss. All sizes have a bolted top cover flange for ease in basket removal. The gasket is spiral wound strainless steel and is compressed between the body and cover (for maximum strength and durability) and designed for high pressure and high temperature service. Keckley Style BGFV strainers have hex head cap screws and are furnished standard with a tapped and plugged NPT drain connection.

BASKETS

Standard baskets are 304 stainless steel and are spot welded for maximum strength. Different size perforations and meshes are available in stainless steel, monel, and brass to meet specific media requirements. If media is not indicated, screens for *water* will be supplied.

CLEANING

Cleaning of the Style BGFV strainer is accomplished by removing the cover and pulling out the basket. **Warning:** See Maintenance Instructions on page S6 of the Strainer Information Section for additional precautions and detailed information on servicing the strainer.

NOM. RATING	MEDIA	1-1/2" to 12"	40 mm to 300 mm
150# F.F. & D	STEAM	150 PSI @ 406°F	1035 KPa @ 208°C
(STANDARD FLANGE)	W.O.G.	225 PSI @ 150°F	1552 KPa @ 66°C
NOM. RATING	MEDIA	1-1/2" to 12"	40 mm to 300 mm
300# F.F. & D	STEAM	300 PSI @ 406°F	2069 KPa @ 208°C
(EX. HEAVY FLANGE)	W.O.G.	500 PSI @ 150°F	3449 KPa @ 66°C



Style BGFV

Basket Strainer, 150 lb. & 300 lb. Flanged Cast Bronze (ASTM B 62, C83600)



STANDARD SCREENS SUPPLIED

SI.	SIZE		SCREEN PERFORATION								
SIZE		SCREEN	FOR S	TEAM	OPEN	FOR LIQUID		OPEN			
in	mm	GAGE	in mm		AREA	in mm		AREA			
1-1/2 to 3	40 to 80	22	3/64	1.2	33%	1/16	1.6	30%			
4 to 12	100 to 300	22	1/16	1.6	30%	1/8	3.2	43%			

Standard screens supplied are for liquid service, unless otherwise specified. Options: Other meshes, perforations, and screen materials are available.

			DIMENSIONS														
SI	ZE	Α				В					С				E		
		15	0#	30	0#	150)#	300	O#	15	0#	30	0#	15	0#	30	0#
in	mm	in	mm	in	mm	in	mm	in	mm	in	mm	in	mm	in	mm	in	mm
1-1/2	40	6-1/2	165	7	178	1-1/2	38	4	102	4	102	3-3/4	95	1/2	15	1/2	15
2	50	8-1/2	216	8-13/16	224	5-7/8	149	4-3/4	121	4-3/4	121	3-3/4	95	1/2	15	1	25
2-1/2	65	8	203	9	229	5-7/16	138	5-5/8	143	4-1/4	108	4-5/8	117	3/4	20	1	25
3	80	8-3/4	222	10-1/16	256	5-11/16	144	5-11/16	144	5-5/8	143	5-5/8	143	3/4	20	3/4	20
4	100	11-3/16	284	12	305	8-1/4	210	8-1/4	210	6-1/16	154	6-1/16	154	1	25	1	25
5	125	12-1/4	311	13-1/8	333	10-1/4	260	10-1/4	260	5-5/8	143	5-5/8	143	1	25	1	25
6	150	13-7/8	352	15-9/16	395	12-13/64	310	12-13/64	310	6-5/16	149	6-5/16	160	1-1/4	32	1-1/4	32
8	200	17-3/8	441	18-7/8	479	15-9/16	395	15-9/16	395	8-3/16	208	8-3/16	208	1-1/2	40	1-1/4	40
10	250	22	559	21-5/16	541	16	406	14-3/8	365	10-3/8	264	9-7/8	251	1-1/2	40	2	50
12	300	25	635	25-3/8	645	23-3/4	603	23-3/4	603	12-3/8	314	12-3/8	314	2	50	2	50

0

0

0

E

0

Consult factory for sizes not shown.

В

Certified dimensional drawings are available upon request.

[†]This table reflects only the nearest metric equivalents.

	WEIGHTS												
Size 1-1/2" 2" 2-1/2" 3" 4" 5" 6" 8" 10" 12"													
150	lbs	22	30	35	39	69	110	125	270	360	450		
130	kgs	10	14	16	18	31	50	57	122	163	204		
300	lbs	24	32	42	56	88	126	150	295	420	500		
300	kgs	11	15	19	25	40	57	68	134	191	227		

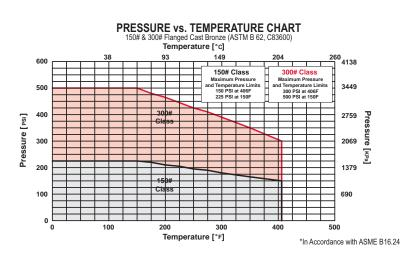
FLOW COEFFICIENTS

Size	C _v	Size	C _v	Size	C _v	Size	C _v
1-1/2"	32	3"	120.2	6"	743.1	12"	4980.6
2"	42.7	4"	276.7	8"	1486.3		-
2-1/2"	84	5"	442.7	10"	3051.6		

TOTAL SCREEN AREA

Size	(in²)	Size	(in²)	Size	(in²)	Size	(in²)
1-1/2"	20.10	3"	54.53	6"	215.65	12"	1141.87
2"	53.42	4"	117.94	8"	401.76		
2-1/2"	45.72	5"	129.00	10"	591.73		

*See DETERMINING RATIOS on page \$5 of the Strainer Information Section for calculating NET FREE AREA of the screen to inside pipe area.



B15



Style BD & BDV

Basket Strainer
Cast Bronze (ASTM B 62, C83600)
150 lb. & 300 lb. Flanged



Cast Bronze Basket Strainer

APPLICATIONS

Steam, water, oil or gas where protection from foreign matter in a pipeline is required.

CONSTRUCTION

The Keckley Style BD & BDV strainers are constructed from rugged cast bronze castings that are machined to exacting specifications. These bodies have drilled flanges that are in accordance with ASME B16.24.

FEATURES

The Keckley Style BD & BDV strainers feature a machined basket seat to minimize particle bypass. All sizes have a bolted top cover flange for ease in basket removal. The gasket is a synthetic fiber gasket is compressed between the body and cover for maximum strength and durability. All Keckley Style BD & BDV strainers are furnished standard with a tapped and plugged NPT drain connection.

BASKETS

Standard baskets are 304 stainless steel and are spot welded for maximum strength. Different size perforations and meshes are available in stainless steel, monel, and brass to meet specific media requirements. If media is not indicated, screens for *water* will be supplied.

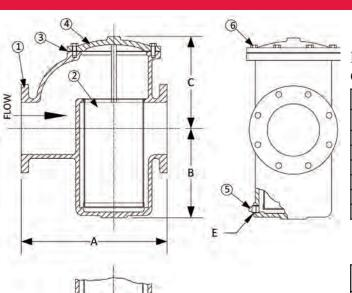
CLEANING

Cleaning of the Style BD strainer is accomplished by removing the cover and pulling out the basket. The Style BDV basket has an open bottom and is cleaned by blowing trapped material out through the blow-off connection similar to a "Y" type strainer. **Warning:** See Maintenance Instructions on page S6 of the Strainer Information Section for additional precautions and detailed information on servicing the strainer.

NOM. RATING	MEDIA	2" to 12"	50 mm to 300 mm
150# F.F. & D	STEAM	150 PSI @ 406°F	1035 KPa @ 208°C
(STANDARD FLANGE)	W.O.G.	225 PSI @ 150°F	1552 KPa @ 66°C
NOM. RATING	MEDIA	2" to 12"	50 mm to 300 mm
NOM. RATING 300# F.F. & D	MEDIA STEAM	2" to 12" 300 PSI @ 406°F	50 mm to 300 mm 2069 KPa @ 208°C



800-876-0036



Style BD & BDV

Basket Strainer, 150 lb. & 300 lb. Flanged Cast Bronze (ASTM B 62, C83600)

	PARTS LIST							
ITEM	DESCRIPTION	MATERIAL						
1	Body	Cast Bronze (ASTM B 62, C83600)						
2	Basket	Stainless Steel (304)						
3	Gasket	Composition						
4	Cover	Cast Bronze (ASTM B 62, C83600)						
5	Pipe Plug	Brass						
6	Hex Head Cap Screws	Steel						

STANDARD SCREENS SUPPLIED

SI.	SIZE			SCREEN PERFORATION							
31	Z E	SCREEN	FOR S	TEAM	OPEN	FOR L	OPEN				
in	mm	GAGE	in	mm	AREA	in	mm	AREA			
2 to 5	50 to 125	28	1/16	1.6	30%	1/8	3.2	43%			
6 to 8	150 to 200	24	1/8	3.2	43%	1/8	3.2	43%			
10 to 12	250 to 300	20	1/8	3.2	43%	1/8	3.2	43%			

Standard screens supplied are for **liquid service**, unless otherwise specified. Options: Other meshes, perforations, and screen materials are available.

Style DV has a bottom
blow off with an open
bottom basket.

						DIMEN	SIONS					WEIGHTS					
SI	ZE			A		E	3	(<u> </u>	E		WEIGHTS					
		15	0#	30	0#	150# 8	ß 300#	150# 8	§ 300#	150# 8	ß 300#	15	0#	30	0#		
in	mm	in	mm	in	mm	in	mm	in	mm	in	mm	lbs	kgs	lbs	kgs		
2	50	7-3/4	197	8-1/4	210	3-15/16	100	5-1/4	133	1/2	15	27	12	33	15		
2-1/2	65	8-3/4	222	9-1/4	235	4	102	6	152	1/2	15	38	17	47	21		
3	80	9-3/4	248	10-5/16	262	5	127	7	178	1/2	15	52	24	63	29		
4	100	12-3/4	324	13-1/2	343	6-3/4	171	9-1/2	241	1/2	15	135	61	142	64		
5	125	16-1/2	419	17-1/4	438	9-7/8	251	12	305	3/4	20	193	88	228	103		
6	150	16-5/8	422	17-3/8	441	9-7/8	251	12	305	3/4	20	201	91	243	110		
8	200	21-5/8	549	22-1/2	572	13-3/4	349	14	356	3/4	20	397	180	472	214		
10	250	25-5/8	651	29-3/4	756	17	432	18	457	3/4	20	791	359	860	390		
12	300	29-5/8	752	31-5/8	803	20-5/8	524	21	533	2	50	1305	592	1478	670		

Certified dimensional drawings are available upon request.

FLOW COEFFICIENTS

Size	C _v	Size	C _v	Size	C _v
2"	55.7	4"	208.7	8"	784.3
2-1/2"	88.5	5"	354.2	10"	1208.0
3"	123.3	6"	430.1	12"	1868.9

TOTAL SCREEN AREA

Size	(in²)	Size	(in²)	Size	(in²)	
2"	39.45	4"	152.58	8"	529.98	
2-1/2"	51.66	5"	295.54	10"	808.58	
3"	84.84	6"	295.54	12"	1252.0	

*See DETERMINING RATIOS on page \$5 of the Strainer Information Section for calculating NET FREE AREA of the screen to inside pipe area.

PRESSURE vs. TEMPERATURE CHART 150# & 300# Flanged Cast Bronze (ASTM B 62, C83600) Temperature [°c] 150# Class Maximum Pressure and Temperature Limits 150 FSI at 40EFT 225 FSI at 150F 300 PSI at 150F 300

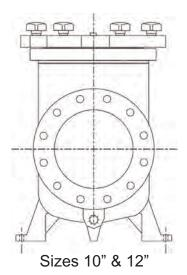
[†]This table reflects only the nearest metric equivalents.

Style BKF-7

Basket Strainer Nickel Aluminum Bronze (ASTM B 148, C95800) 150 lb. Flanged



Sizes 1½" to 8"



Cast Nickel Aluminum Bronze Basket Strainer

APPLICATIONS

Water, oil or gas where protection from foreign matter in a pipeline is required.

CONSTRUCTION

The Keckley Style BKF-7 strainers are constructed from rugged cast nickel aluminum bronze castings and are machined to exacting specifications. These bodies have drilled flanges that are in accordance with ASME B16.24.

FEATURES

The Keckley Style BKF-7 strainers feature a machined basket seat to minimize particle bypass. All sizes have knob type fasteners securing the cover flange for tool free ease in basket removal. The Keckley Style BKF-7 features a Buna-N o-ring that is compressed between the body and cover for maximum strength and durability and is limited to 150°F. All Keckley Style BKF-7 strainers are furnished standard with a tapped and plugged NPT connection.

BASKETS

Standard baskets are 304 stainless steel and are spot welded for maximum strength. Different size perforations and meshes are available in stainless steel, monel, and brass to meet specific media requirements.

CLEANING

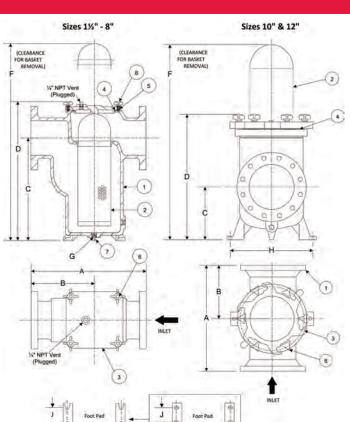
Cleaning of the Style BKF-7 strainer is accomplished by removing the cover and pulling out the basket. **Warning:** See Maintenance Instructions on page S6 of the Strainer Information Section for additional precautions and detailed information on servicing the strainer.

NOM. RATING	MEDIA	1-1/2" to 12"	40 mm to 300 mm
150# F.F. & D. (STANDARD FLANGE)	W.O.G.	200 PSI @ 100°F	1379 KPa @ 38°C

847-356-0566



TECHNICAL DATA
DIMENSIONS AND WEIGHTS



Style BKF-7

Basket Strainer, 150 lb. Flanged Nickel Aluminum Bronze (ASTM B 148, C95800)

		PARTS LIST
ITEM	DESCRIPTION	MATERIAL
1	Body	Nickel Aluminum Bronze (ASTM B 148, C95800)
2*	Basket	Stainless Steel (304)
3 [†]	Cover	Nickel Aluminum Bronze (ASTM B 148, C95800)
4	O-ring	Buna-N (Max Temperature 150°F)
5	Stud	Carbon Steel (ASTM A 193, Grade B7)
6	Knob	Stainless Steel
7	Body Plug	Brass

^{*}Denotes Spare Parts.

STANDARD SCREENS SUPPLIED

QI.	7F		SCRI	EEN PERFO	ORATION
5	<u> </u>	SCREEN	FOR L	OPEN	
in	mm	GAGE	in	mm	AREA
1-1/2 to 12	40 to 300	28 - 24	1/8	3.2	43%

Options: Other meshes, perforations, and screen materials are available.

Dino	Size		DIMENSION													
ripe	Size	Α		В		(3	[D		F		G		Н	
in	mm	in	mm	in	mm	in	mm	in	mm	in	mm	in	mm	in	mm	
1-1/2	40	10.25	260	5.63	143	7.00	178	11.00	279	16	406	1/4	8	5.5	140	
2	50	10.50	267	5.75	146	6.63	168	10.25	260	20	508	1/2	15	5.5	140	
2-1/2	65	11.63	295	6.63	168	7.88	200	11.88	302	23	584	3/8	10	6.5	165	
3	80	13.13	334	7.25	184	9.25	235	13.75	349	27	686	3/8	10	7.0	178	
4	100	16.75	426	9.38	238	9.00	229	14.75	375	29	737	1/2	15	10.00	254	
6	150	19.63	499	10.81	275	15.75	400	24.00	610	46	1168	1/2	15	10.00	254	
8	200	27	686	16.00	406	27.00	686	36.187	919	61	1549	1/2	15	15.75	400	
10	250	23	584	11.00	279	12.19	310	25.00	635	47	1194			19.00	483	
12	300	27.25	692	13.13	334	16.75	426	31.00	787	67	1702			23.00	584	

Pine	Size				DIMENSION			WEIGHT	
Pipe Size		,	J	Flow Coefficients (C _v)	Total Screen Area (in²)	O-Ring Type	Number of Knobs	***	
in	mm	in	mm	rion decincions (ey)	rotal corcon Arca (iii)	o rang type	Number of those	lbs	kgs
1-1/2	40	2.50	64	46	37.78	Buna-N	4	17	8
2	50	2.50	64	73	60.78	Buna-N	4	31	14
2-1/2	65	2.88	73	125	78.53	Buna-N	4	47	21
3	80	3.13	80	180	115.33	Buna-N	4	76	34
4	100	3.88	99	350	172.18	Buna-N	4	125	57
6	150	5.10	127	900	352.50	Buna-N	6	200	91
8	200	8.50	216	1400	1091.48	Buna-N	8	285	129
10**	250			2300	486.30	Buna-N	6	420	191
**	300			3200	580.27	Buna-N	6	550	250

^{**}Mounting Hole Ø is 1" Nominal, 1" Thick.

[†]Sizes 6" and larger are furnished with round covers.



Style SD

Basket Strainer
Carbon Steel (ASTM A 216, Grade WCB)
300 lb. Threaded



Style SD-K

Basket Strainer
Carbon Steel (ASTM A 216, Grade WCB)
150 lb. Threaded



Cast Carbon Steel Basket Strainer

APPLICATIONS

Steam, water, oil or gas where protection from foreign matter in a pipeline is required.

CONSTRUCTION

The Keckley Style SD and SD-K strainers are constructed from rugged carbon steel castings that are machined to exacting specifications.

FEATURES

The Keckley Style SD and SD-K strainers feature a machined basket seat to minimize particle bypass. The Style SD has a spiral wound 304 stainless steel gasket and is compressed between the body and cover (for maximum strength and durability) and designed for high pressure and high temperature service. The Style SD-K is furnished with a Buna-N o-ring and is limited to 150°F. Keckley threaded Style SD strainers have carbon steel hex head cap screws. All units are furnished standard with a tapped and plugged NPT drain connection.

BASKETS

Standard baskets are 304 stainless steel and are spot welded for maximum strength. Different size perforations and meshes are available in stainless steel, monel, and brass to meet specific media requirements. If media is not indicated, screens for *water* will be supplied.

CLEANING

Cleaning of the Style SD and SD-K strainers are accomplished by removing the cover and pulling out the basket. **Warning:** See Maintenance Instructions on page S6 of the Strainer Information Section for additional precautions and detailed information on servicing the strainer.

NOM. R	ATING	MEDIA	3/8" to 3"	10 mm to 80 mm		
300# (THREADED)	BOLTED COVER	STEAM	300 PSI @ 838°F	2069 KPa @ 448°C		
300# (THREADED)	BOLILD COVER	W.O.G.	740 PSI @ 100°F	5104 KPa @ 66°C		
NOM. RATING		MEDIA	3/8" to 3"	10 mm to 80 mm		
150# (THREADED)	KNOB TYPE COVER	W.O.G.	200 PSI @ 150°F	1379 KPa @ 66°C		



800-876-0036

Style SD & SD-K **Basket Strainer, Threaded** Carbon Steel (ASTM A 216, Grade WCB)

www.mmcontrol.com/Keckley.php

	PARTS LIST								
ITEM	DESCRIPTION	MATERIAL							
1 [†]	Body	Carbon Steel (ASTM A 216, Grade WCB)							
2	Cover	Carbon Steel (ASTM A 216, Grade WCB)							
3	Basket	Stainless Steel (304)							
4	Hex Head Cap Screw	Carbon Steel (ASTM A 193, Grade B7)							
5	Gasket	Spiral Wound Stainless Steel (304)							
6	Plug	Carbon Steel (ASTM A 105)							
7*	Knob	Carbon Steel (ASTM A 216, Grade WCB)							
8*	O-ring	Buna-N (Max Temperature 150°F)							

*Denotes parts for the Style SD-K 150 lb. class only.

STANDARD SCREENS SUPPLIED

SIZE			SCREEN PERFORATION							
		SCREEN	FOR S	TEAM	OPEN	FOR LIQUID		OPEN		
in	mm	GAGE	in	mm	AREA	in	mm	AREA		
3/8 to 2	10 to 50	28	1/32	0.8	29%	1/16	1.6	30%		
2-1/2 & 3	65 & 80	26	3/64	1.2	33%	1/16	1.6	30%		

			Style SD-K -Kno (Shown Only Available i	Above)	Sta Opt	ndard screens ions: Other me	supplied are feshes, perforat	or liquid servi ions, and scree	ce , unless othe en materials a	erwise specifie e available.	d.	
SIZ	7E		DIMENSIONS								WEIGHTS	
314	ZE	Α		E	3		С			WEIG	піо	
in	mm	in	mm	in	mm	in	mm	in	mm	lbs	kgs	
3/8	10	4-9/16	116	4	102	3-1/8	79	3/8	10	6	3	
1/2	15	4-9/16	116	4	102	3-1/8	79	3/8	10	6	3	
3/4	20	4-9/16	116	4	102	3-1/8	79	3/8	10	6	3	
1	25	5-5/16	135	4-7/8	124	3	76	3/8	10	9	4	
1-1/4	32	6-5/16	160	6-1/2	165	4-1/8	105	1/2	15	14	6	
1-1/2	40	6-5/16	160	6-1/2	165	4-1/8	105	1/2	15	14	6	
2	50	8-1/4	210	7-7/8	200	4-3/4	121	3/4	20	27	12	
2-1/2	65	9-5/8	245	8-3/4	222	4	102	1	25	34	15	
3	80	11-1/4	286	11-3/8	289	5-7/8	149	1	25	60	27	

Certified dimensional drawings are available upon request.

Style SD -Bolted Cover (Shown Above)

300 lb, Class

Style SD-K -Knob Type Cover

FLOW COEFFICIENTS

Size	C _v	Size	C _v	Size	C _v
3/8"	19.9	1"	19.9	2"	55.7
1/2"	19.9	1-1/4"	35.4	2-1/2"	88.5
3/4"	19.9	1-1/2"	35.4	3"	123.3

TOTAL SCREEN AREA

Size	(in²)	(in²) Size		Size	(in²)
3/8"	11.72	1"	19.17	2"	64.36
1/2"	11.72	1-1/4"	41.65	2-1/2"	67.60
3/4"	11.72	1-1/2"	41.65	3"	128.17

*See DETERMINING RATIOS on page \$5 of the Strainer Information Section for calculating NET FREE AREA of the screen to inside pipe area.

PRESSURE vs. TEMPERATURE CHART ded Carbon Steel (ASTM A 216, Grade WCB) For use with Bolted Cover Only Temperature [·c] 600 4138 3449 500 400 Pressure [PSI] 200 Temperature [· F] *In Accordance with ASME B16.34

[†]Optional Body Materials Available in LCB, WC6, and WC9.

[†]This table reflects only the nearest metric equivalents.

Style SGFV

Basket Strainer Carbon Steel (ASTM A 216, Grade WCB) 150 lb. & 300 lb. Flanged



Style SGFV-K

Basket Strainer Carbon Steel (ASTM A 216, Grade WCB) 150 lb. Flanged



Cast Carbon Steel Basket Strainer

APPLICATIONS

Steam, water, oil or gas where protection from foreign matter in a pipeline is required.

CONSTRUCTION

The Keckley Style SGFV and SGFV-K strainers are constructed from rugged carbon steel castings and are machined to exacting specifications. These bodies have raised faced and drilled flanges that are in accordance with ASME B16.5. All flanges come standard with back-faced bolt holes.

FEATURES

The Keckley Style SGFV and SGFV-K strainers feature a basket with an angular cutaway design to allow straight through flow and extremely low pressure loss. The Style SGFV has a bolted top cover flange for ease in basket removal. The Style SGFV-K is furnished with studs and knobs for easy cleaning. The Style SGFV gasket is spiral wound 304 stainless steel and is compressed between the body and cover (for maximum strength and durability) and designed for high pressure and high temperature service. The Style SGFV-K is furnished with a Buna-N gasket suitable for temperatures up to 200°F. Keckley Style SGFV strainers have carbon steel hex head cap crews and are furnished standard with a tapped and plugged NPT drain connection.

BASKETS

Standard baskets are 304 stainless steel and are spot welded for maximum strength. Different size perforations and meshes are available in stainless steel, monel, and brass to meet specific media requirements. If media is not indicated, screens for *water* will be supplied.

CLEANING

Cleaning of the Style SGFV and SGFV-K strainers are accomplished by removing the cover and pulling out the basket. **Warning:** See Maintenance Instructions on page S6 of the Strainer Information Section for additional precautions and detailed information on servicing the strainer.

NOM. R	ATING	MEDIA	2" to 12"	50 mm to 300 mm
450# D E 0 D	BOLTED COVER	STEAM	150 PSI @ 838°F	1035 KPa @ 296°C
150# R.F. & D. (STANDARD FLANGE)		W.O.G.	285 PSI @ 100°F	1966 KPa @ 38°C
(STANDARD FLANGE)	KNOB TYPE COVER	W.O.G.	200 PSI @ 200°F	1379 KPa @ 93°C
NOM. R	ATING	MEDIA	2" to 12"	50 mm to 300 mm
300# R.F. & D.	BOLTED COVER	STEAM	300 PSI @ 838°F	2069 KPa @ 448°C
(EX. HEAVY FLANGE)	BOLTED COVER	W.O.G.	740 PSI @ 100°F	5104 KPa @ 38°C



800-876-0036

Style SGFV & SGFV-K

Basket Strainer, Flanged Carbon Steel (ASTM A 216, Grade WCB)

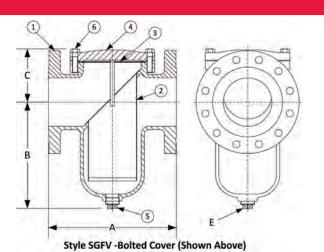
		PARTS LIST
ITEM	DESCRIPTION	MATERIAL
1 [†]	Body	Carbon Steel (ASTM A 216, Grade WCB)
2	Basket	Stainless Steel (304)
3	Gasket	Spiral Wound Stainless Steel (304)
4	Cover	Carbon Steel (ASTM A 216, Grade WCB)
5	Pipe Plug	Carbon Steel (ASTM A 105)
6	Hex Head Cap Screw	Carbon Steel (ASTM A 193, Grade B7)
7*	Knob	Steel
8*	Gasket	Buna-N (Max Temperature 200°F)

*Denotes parts for the Style SGFV-K 150 lb. class only.

STANDARD SCREENS SUPPLIED

QI.	ZE			SC	CREEN PE	RFORA	TION	
OI.	ZL.	SCREEN	FOR STEAM		OPEN	FOR LIQUID		OPEN
in	mm	GAGE	in	mm	AREA	in	mm	AREA
1-1/2 to 3	40 to 80	22	3/64	1.2	33%	1/16	1.6	30%
4 to 14	100 to 350	22	1/16	1.6	30%	1/8	3.2	43%

Standard screens supplied are for liquid service, unless otherwise specified. Options: Other meshes, perforations, and screen materials are available.



Available in 150 lb. and 300 lb. Class

Style SGFV-K -Knob Type Cover (Shown Above) Only Available in 150 lb. Class

									DIMEN	SIONS							
SI	ZE			A		В					(С			E		
		150# 300		0#	150#		30	300#		0#	30	0#	15	0#	30	0#	
in	mm	in	mm	in	mm	in	mm	in	mm	in	mm	in	mm	in	mm	in	mm
1-1/2	40	6-1/2	165	7	178	4-1/2	114	4	102	4	102	3-3/4	95	1/2	15	1/2	15
2	50	8-1/2	216	8-13/16	224	5-7/8	149	4-3/4	121	4-3/4	121	3-3/4	95	1/2	15	1	25
2-1/2	65	8	203	9	229	5-7/16	138	5-5/8	143	4-1/4	108	4-5/8	117	3/4	20	1	25
3	80	8-3/4	222	10-1/16	256	5-11/16	144	5-11/16	144	5-5/8	143	5-5/8	143	3/4	20	3/4	20
4	100	11-3/16	284	12	305	8-1/4	210	8-1/4	210	6-1/16	154	6-1/16	154	1	25	1	25
5	125	12-1/4	311	13-1/8	333	10-1/4	260	10-1/4	260	5-5/8	143	5-5/8	143	1	25	1	25
6	150	13-7/8	352	15-9/16	395	12-13/64	310	12-13/64	310	6-5/16	149	6-5/16	160	1-1/4	32	1-1/4	32
8	200	17-3/8	441	18-7/8	479	15-9/16	395	15-9/16	395	8-3/16	208	8-3/16	208	1-1/2	40	1-1/4	40
10	250	22	559	21-5/16	541	16	406	14-3/8	365	10-3/8	264	9-7/8	251	1-1/2	40	2	50
12	300	25	635	25-3/8	645	23-3/4	603	23-3/4	603	12-3/8	314	12-3/8	314	2	50	2	50
14	350	34-5/16	871	34-5/16	871	28	711	34-3/8	873	16-1/2	419	20-3/16	513	2	50	2	50

www.mmcontrol.com/Keckley.php

Certified dimensional drawings are available upon request.

[†]This table reflects only the nearest metric equivalents.

	WEIGHTS											
Si	ze	1-1/2"	2"	2-1/2"	3"	4"	5"	6"	8"	10"	12"	14"
150	lbs	22	30	35	39	69	110	125	270	360	450	1550
130	kgs	10	14	16	18	31	50	57	122	163	204	703
300	lbs	24	32	42	56	88	126	150	295	420	500	1650
300	kgs	11	15	19	25	40	57	68	134	191	227	748

FLOW COEFFICIENTS

Size	C _v	Size	C _v	Size	C _v	Size	C _v
1-1/2"	32	3"	120.2	6"	743.1	12"	4980.6
2"	42.7	4"	276.7	8"	1486.3	14"	7600.0
2-1/2"	84	5"	442.7	10"	3051.6		

TOTAL SCREEN AREA (150 LB.)

Size	(in²)	Size	(in²)	Size	(in²)	Size	(in²)
1-1/2"	20.10	3"	54.53	6"	215.65	12"	1141.87
2"	53.42	4"	117.94	8"	401.76	14"	1200.00
2-1/2"	45.72	5"	129.00	10"	591.73		

*See DETERMINING RATIOS on page \$5 of the Strainer Information Section for calculating NET FREE AREA of the screen to inside pipe area.

PRESSURE vs. TEMPERATURE CHART anged Carbon Steel (ASTM A 216, G For use with Bolted Cover Only Temperature [°C] 5518 150# Class 600 Pressure [PSI] 500 400 300 200 1379 100 690 Temperature [*F] *In Accordance with ASME B16.5

[†]Optional Body Materials Available in LCB, WC6, and WC9.



Style SSD

Basket Strainer Stainless Steel (ASTM A 351, Grade CF8M) 300 lb. Threaded



Style SSD-K

Basket Strainer
Stainless Steel (ASTM A 351, Grade CF8M)
150 lb. Threaded



Cast 316 Stainless Steel Basket Strainer

APPLICATIONS

Steam, water, oil or gas where protection from foreign matter in a pipeline is required.

CONSTRUCTION

The Keckley Style SSD and SSD-K strainers are constructed from rugged 316 stainless steel castings that are machined to exacting specifications.

FEATURES

The Keckley Style SSD and SSD-K strainers feature a machined basket seat to minimize particle bypass. The Style SSD has a spiral wound 304 stainless steel gasket and is compressed between the body and cover (for maximum strength and durability) and designed for high pressure and high temperature service. The Style SSD-K is furnished with a viton o-ring and is limited to 350°F. Keckley threaded Style SSD strainers have carbon steel hex head cap screws. All units are furnished standard with a tapped and plugged NPT drain connection.

BASKETS

Standard baskets are 304 stainless steel and are spot welded for maximum strength. Different size perforations and meshes are available in stainless steel, monel, and brass to meet specific media requirements. If media is not indicated, screens for *water* will be supplied.

CLEANING

Cleaning of the Style SSD and SSD-K strainers are accomplished by removing the cover and pulling out the basket. **Warning:** See Maintenance Instructions on page S6 of the Strainer Information Section for additional precautions and detailed information on servicing the strainer.

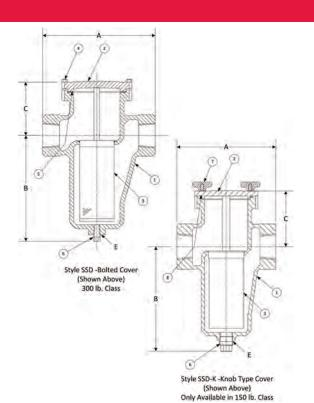
	NOM. R	ATING	MEDIA	3/8" to 3"	10 mm to 80 mm
	300# (THREADED) BOLTED COVER		STEAM	300 PSI @ 1125°F	2069 KPa @ 607°C
	300# (TTINLADED)	BOLILD COVER	W.O.G.	720 PSI @ 100°F	4966 KPa @ 38°C
	NOM. R	ATING	MEDIA	3/8" to 3"	10 mm to 80 mm
ĺ	150# (THREADED)	KNOB TYPE COVER	W.O.G.	200 PSI @ 350°F	1379 KPa @ 177°C

www.mmcontrol.com/Keckley.php



TECHNICAL DATA
DIMENSIONS AND WEIGHTS

800-876-0036



Style SSD & SSD-K

Basket Strainer, Threaded Stainless Steel (ASTM A 351, Grade CF8M)

		PARTS LIST					
ITEM	DESCRIPTION	MATERIAL					
1 [†]	Body	Stainless Steel (ASTM A 351, Grade CF8M)					
2	Cover	Stainless Steel (ASTM A 351, Grade CF8M)					
3	Basket	Stainless Steel (304)					
4	Hex Head Cap Screw	Stainless Steel					
5	Gasket	Spiral Wound Stainless Steel (304)					
6	Plug	Stainless Steel (316)					
7*	Knob	Stainless Steel (ASTM A 351, Grade CF8M)					
8*	O-ring	Viton (Max Temperature 350°F)					

*Denotes parts for the Style SSD-K 150 lb. class only.

[†]Optional Body Materials Available in 304 and 400 Series SS, Alloy 20, Hastelloy, Inconel, Monel and Stellite.

STANDARD SCREENS SUPPLIED

ı	QI.	ZE			SC	REEN PE	RFORA	TION	
	JIZL		SCREEN	FOR STEAM		OPEN	FOR L	IQUID	OPEN
Γ	in	mm	GAGE	in	mm	AREA	in	mm	AREA
Γ	3/8 to 2	10 to 50	28	1/32	0.8	29%	1/16	1.6	30%
	2-1/2 & 3	65 & 80	26	3/64	1.2	33%	1/16	1.6	30%

Standard screens supplied are for **liquid service**, unless otherwise specified. Options: Other meshes, perforations, and screen materials are available.

QI.	ZE				DIMEN	SIONS				WEIGHTS	
31	ZL	l l	4	E	3	(E		VVLIC	,,,,,
in	mm	in	mm	in	mm	in	mm	in	mm	lbs	kgs
3/8	10	4-9/16	116	4	102	3-1/8	79	3/8	10	6	3
1/2	15	4-9/16	116	4	102	3-1/8	79	3/8	10	6	3
3/4	20	4-9/16	116	4	102	3-1/8	79	3/8	10	6	3
1	25	5-5/16	135	4-7/8	124	3	76	3/8	10	9	4
1-1/4	32	6-5/16	160	6-1/2	165	4-1/8	105	1/2	15	14	6
1-1/2	40	6-5/16	160	6-1/2	165	4-1/8	105	1/2	15	14	6
2	50	8-1/4	210	7-7/8	200	4-3/4	121	3/4	20	27	12
2-1/2	65	9-5/8	245	8-3/4	222	4	102	1	25	34	15
3	80	11-1/4	286	11-3/8	289	5-7/8	149	1	25	60	27

Certified dimensional drawings are available upon request.

FLOW COEFFICIENTS

Size	C _v	Size	C _v	Size	C _v
3/8"	19.9	1"	19.9	2"	55.7
1/2"	19.9	1-1/4"	35.4	2-1/2"	88.5
3/4"	19.9	1-1/2"	35.4	3"	123.3

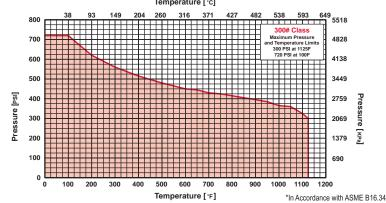
TOTAL SCREEN AREA

Size	(in²)	Size	(in²)	Size	(in²)
3/8"	11.72	1"	19.17	2"	64.36
1/2"	11.72	1-1/4"	41.65	2-1/2"	67.60
3/4"	11.72	1-1/2"	41.65	3"	128.17

*See DETERMINING RATIOS on page \$5 of the Strainer Information Section for calculating NET FREE AREA of the screen to inside pipe area.

PRESSURE vs. TEMPERATURE CHART

300#Threaded Stainless Steel (ASTM A 351, Grade CF8M) For use with Bolted Cover Only Temperature [*c]



B25

[†]This table reflects only the nearest metric equivalents.



Style SSGFV

Basket Strainer Stainless Steel (ASTM A 351, Grade CF8M) 150 lb. & 300 lb. Flanged



Style SSGFV-K

Basket Strainer
Stainless Steel (ASTM A 351, Grade CF8M)
150 lb. Flanged



Cast 316 Stainless Steel Basket Strainer

APPLICATIONS

Steam, water, oil or gas where protection from foreign matter in a pipeline is required.

CONSTRUCTION

The Keckley Style SSGFV and SSGFV-K strainers are constructed from rugged 316 stainless steel castings and are machined to exacting specifications. These bodies have raised faced and drilled flanges that are in accordance with ASME B16.5. All flanges come standard with back-faced bolt holes.

FEATURES

The Keckley Style SSGFV and SSGFV-K strainers feature a basket with an angular cutaway design to allow straight through flow and extremely low pressure loss. The Style SSGFV has a bolted top cover flange for ease in basket removal. The Style SSGFV-K is furnished with studs and knobs for easy cleaning. The Style SSGFV gasket is spiral wound 304 stainless steel and is compressed between the body and cover (for maximum strength and durability) and designed for high pressure and high temperature service. The Style SSGFV-K is furnished with a viton gasket suitable for temperatures up to 400°F. Keckley Style SSGFV strainers have carbon steel hex head cap crews and are furnished standard with a tapped and plugged NPT drain connection.

BASKETS

Standard baskets are 304 stainless steel and are spot welded for maximum strength. Different size perforations and meshes are available in stainless steel, monel, and brass to meet specific media requirements. If media is not indicated, screens for *water* will be supplied.

CLEANING

Cleaning of the Style SSGFV and SSGFV-K strainers are accomplished by removing the cover and pulling out the basket. **Warning:** See Maintenance Instructions on page S6 of the Strainer Information Section for additional precautions and detailed information on servicing the strainer.

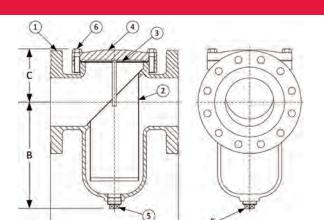
NOM. R	ATING	MEDIA	2" to 12"	50 mm to 300 mm
450# D 5 0 D	BOLTED COVER	STEAM	150 PSI @ 565°F	1035 KPa @ 296°C
150# R.F. & D. (STANDARD FLANGE)		W.O.G.	275 PSI @ 100°F	1897 KPa @ 38°C
(STANDARD FLANGE)	KNOB TYPE COVER	W.O.G.	200 PSI @ 375°F	1379 KPa @ 191°C
NOM. R	ATING	MEDIA	2" to 12"	50 mm to 300 mm
300# R.F. & D.	BOLTED COVER	STEAM	300 PSI @ 1125°F	2069 KPa @ 448°C
(EX. HEAVY FLANGE)	DOLILD COVER	W.O.G.	720 PSI @ 100°F	4966 KPa @ 38°C

www.mmcontrol.com/Keckley.php

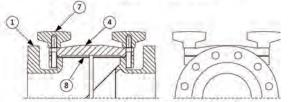


TECHNICAL DATA **DIMENSIONS AND WEIGHTS**

800-876-0036



Style SSGFV -Bolted Cover (Shown Above) Available in 150 lb. and 300 lb. Class



Style SSGFV-K -Knob Type Cover (Shown Above) Only Available in 150 lb. Class

Style SSGFV & SSGFV-K

Basket Strainer, Flanged Stainless Steel (ASTM A 351, Grade CF8M)

	PARTS LIST									
ITEM	DESCRIPTION	MATERIAL								
1 [†]	Body	Stainless Steel (ASTM A 351, Grade CF8M)								
2	Basket	Stainless Steel (304)								
3	Gasket	Spiral Wound Stainless Steel (304)								
4	Cover	Stainless Steel (ASTM A 351, Grade CF8M)								
5	Pipe Plug	Stainless Steel (316)								
6	Hex Head Cap Screw	Stainless Steel (316)								
7*	Knob	Stainless Steel								
8*	Gasket	Viton (Max Temperature 400°F)								

*Denotes parts for the Style SSGFV-K 150 lb. class only.

†Optional Body Materials Available in 304 and 400 Series SS, Alloy 20, Hastelloy, Inconel, Monel and Stellite.

STANDARD SCREENS SUPPLIED

SIZE			SCREEN PERFORATION							
31	<u>L</u>	SCREEN	FOR S	TEAM	OPEN	FOR L	OPEN			
in	mm	GAGE	in	mm	AREA	in	mm	AREA		
1-1/2 to 3	40 to 80	22	3/64	1.2	33%	1/16	1.6	30%		
4 to 14	100 to 350	22	1/16	1.6	30%	1/8	3.2	43%		

Standard screens supplied are for liquid service, unless otherwise specified. Options: Other meshes, perforations, and screen materials are available.

			DIMENSIONS														
SI	ZE	Α						В		С				E			
		15	0#	30	0#	150#		300#		15	150#		0#	150#		300#	
in	mm	in	mm	in	mm	in	mm	in	mm	in	mm	in	mm	in	mm	in	mm
1-1/2	40	6-1/2	165	7	178	4-1/2	114	4	102	4	102	3-3/4	95	1/2	15	1/2	15
2	50	8-1/2	216	8-13/16	224	5-7/8	149	4-3/4	121	4-3/4	121	3-3/4	95	1/2	15	1	25
2-1/2	65	8	203	9	229	5-7/16	138	5-5/8	143	4-1/4	108	4-5/8	117	3/4	20	1	25
3	80	8-3/4	222	10-1/16	256	5-11/16	144	5-11/16	144	5-5/8	143	5-5/8	143	3/4	20	3/4	20
4	100	11-3/16	284	12	305	8-1/4	210	8-1/4	210	6-1/16	154	6-1/16	154	1	25	1	25
5	125	12-1/4	311	13-1/8	333	10-1/4	260	10-1/4	260	5-5/8	143	5-5/8	143	1	25	1	25
6	150	13-7/8	352	15-9/16	395	12-13/64	310	12-13/64	310	6-5/16	149	6-5/16	160	1-1/4	32	1-1/4	32
8	200	17-3/8	441	18-7/8	479	15-9/16	395	15-9/16	395	8-3/16	208	8-3/16	208	1-1/2	40	1-1/4	40
10	250	22	559	21-5/16	541	16	406	14-3/8	365	10-3/8	264	9-7/8	251	1-1/2	40	2	50
12	300	25	635	25-3/8	645	23-3/4	603	23-3/4	603	12-3/8	314	12-3/8	314	2	50	2	50
14	350	34-5/16	871	34-5/16	871	28	711	34-3/8	873	16-1/2	419	20-3/16	513	2	50	2	50
	350 limension			34-5/16			711	34-3/8	8/3	16-1/2	419	20-3/16	513		50		50

Certified dimensional drawings are available upon request.

[†]This table reflects only the nearest metric equivalents.

	WEIGHTS												
Si	ze	1-1/2"	2"	2-1/2"	3"	4"	5"	6"	8"	10"	12"	14"	
150	lbs	22	30	35	39	69	110	125	270	360	450	1550	
130	kgs	10	14	16	18	31	50	57	122	163	204	703	
300	lbs	24	32	42	56	88	126	150	295	420	500	1650	
300	kgs	11	15	19	25	40	57	68	134	191	227	748	

FLOW COEFFICIENTS

Size	C _v	Size	C _v	Size	C _v	Size	C _v
1-1/2"	32	3"	120.2	6"	743.1	12"	4980.6
2"	42.7	4"	276.7	8"	1486.3	14"	7600.0
2-1/2"	84	5"	442.7	10"	3051.6		

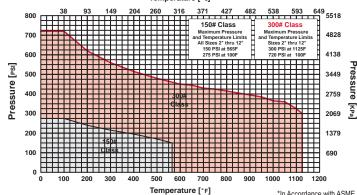
TOTAL SCREEN AREA (150 LB.)

Size	(in²)	Size	(in²)	Size	(in²)	Size	(in²)
1-1/2"	20.10	3"	54.53	6"	215.65	12"	1141.87
2"	53.42	4"	117.94	8"	401.76	14"	1200.00
2-1/2"	45.72	5"	129.00	10"	591.73		

*See DETERMINING RATIOS on page \$5 of the Strainer Information Section for calculating NET FREE AREA of the screen to inside pipe area.

PRESSURE vs. TEMPERATURE CHART

nged Stainless Steel (ASTM A 351, For use with Bolted Cover Only Temperature [°c]



*In Accordance with ASME B16.5



PRESSURE DROP CHART

 $Basket\ Strainers\ (\mathsf{Styles}\ \mathsf{D}, \, \mathsf{DV}, \, \mathsf{BD}, \, \mathsf{BDV}, \, \mathsf{SD}, \, \mathsf{KD}, \, \mathsf{KSD}, \, \mathsf{AND}\,\, \mathsf{SSD-K})$

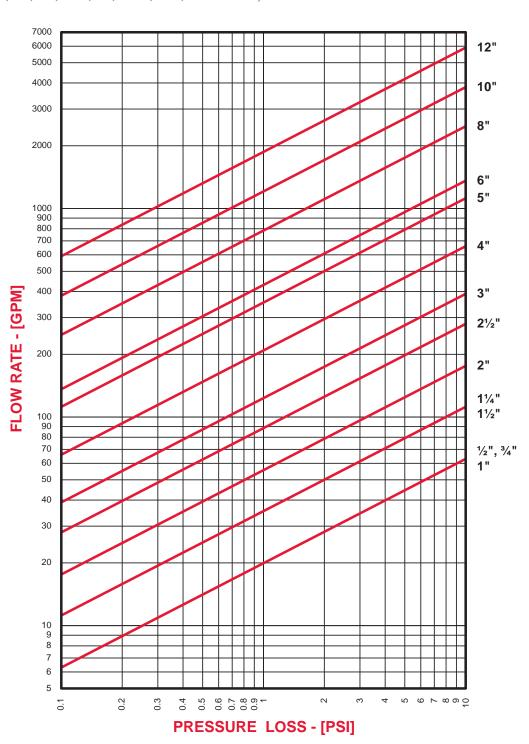
This pressure drop chart is based on the flow of clean water through the Keckley strainer styles listed above with screen perforations ranging from 3/64" through 1/8".

TO USE CHARTS:

Find your desired rate of flow (GPM) on the left hand side of the chart. Follow its corresponding horizontal line to the point where it intersects the diagonal line indicating the strainer pipe size. From this point of intersection, follow the vertical line down to the bottom of the chart to determine the approximate pressure drop.

CORRECTION FACTORS:

For finer mesh baskets that are backed with a perforated sheet, multiply the pressure drops shown at right by the following:



www.mmcontrol.com/Keckley.php



PRESSURE DROP CHART

 $Basket\ Strainers\ (\text{Styles}\ \text{GFV},\ \text{HLC},\ \text{BGFV},\ \text{SGFV-K},\ \text{SSGFV},\ \text{and}\ \text{SSGFV-K})$

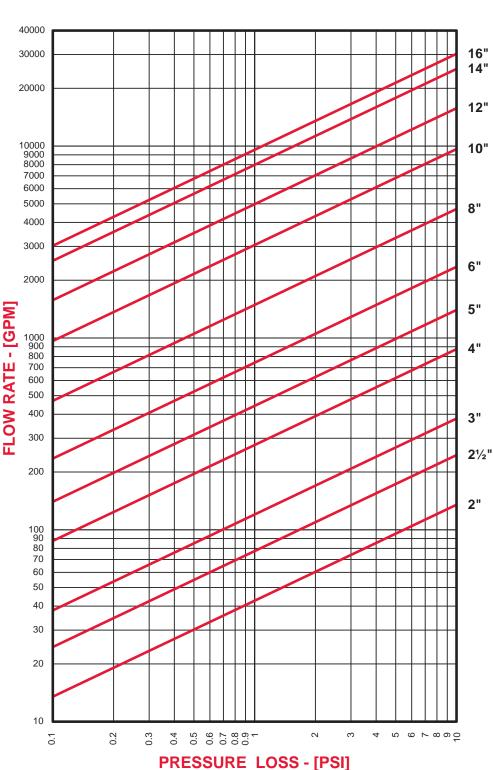
This pressure drop chart is based on the flow of clean water through the Keckley strainer styles listed above with screen perforations ranging from 3/64" through 1/8".

TO USE CHARTS:

Find your desired rate of flow (GPM) on the left hand side of the chart. Follow its corresponding horizontal line to the point where it intersects the diagonal line indicating the strainer pipe size. From this point of intersection, follow the vertical line down to the bottom of the chart to determine the approximate pressure drop.

CORRECTION FACTORS:

For finer mesh baskets that are backed with a perforated sheet, multiply the pressure drops shown at right by the following:





PRESSURE DROP CHART

Basket Strainers (Styles KF-7 and BKF-7)

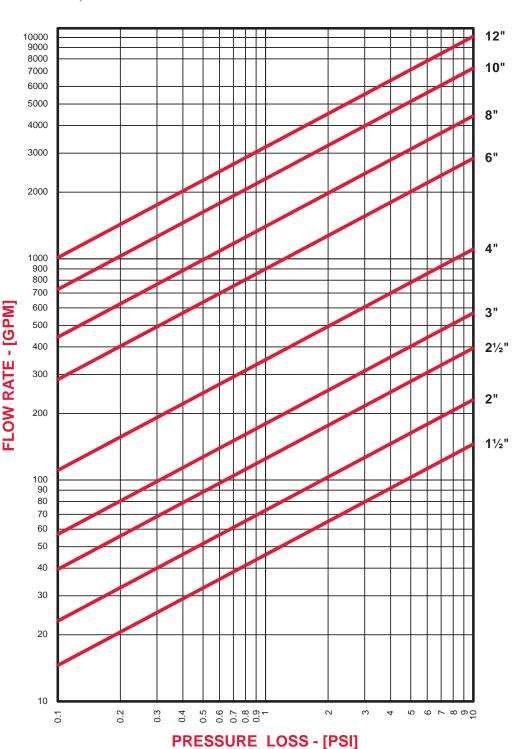
This pressure drop chart is based on the flow of clean water through the Keckley strainer styles listed above with screen perforations ranging from 3/64" through 1/4".

TO USE CHARTS:

Find your desired rate of flow (GPM) on the left hand side of the chart. Follow its corresponding horizontal line to the point where it intersects the diagonal line indicating the strainer pipe size. From this point of intersection, follow the vertical line down to the bottom of the chart to determine the approximate pressure drop.

CORRECTION FACTORS:

For finer mesh baskets that are backed with a perforated sheet, multiply the pressure drops shown at right by the following:



PRESSURE DROP CHART

Basket Strainers (Styles KT-7)

This pressure drop chart is based on the flow of clean water through the Keckley strainer styles listed above with screen perforations ranging from 3/64" through 1/8".

TO USE CHARTS:

Find your desired rate of flow (GPM) on the left hand side of the chart. Follow its corresponding horizontal line to the point where it intersects the diagonal line indicating the strainer pipe size. From this point of intersection, follow the vertical line down to the bottom of the chart to determine the approximate pressure drop.

CORRECTION FACTORS:

For finer mesh baskets that are backed with a perforated sheet, multiply the pressure drops shown at right by the following:

